Comparative Health System Performance Initiative: Compendium of U.S. Health Systems, 2021, Technical Documentation

Prepared for:

Agency for Healthcare Research and Quality U.S. Department of Health and Human Services 5600 Fishers Lane Rockville, MD 20857 www.ahrq.gov

Contract Number: 47QRAA18D00BQ/75Q80123F80002

Prepared by:

Mathematica, Washington, DC
David Jones
Laura Kimmey
Katie Hancock
Michael Barna
Linda Molinari
Andrew McGuirk
Eugene Rich

AHRQ Publication No. 23-0042-3-EF June 2023





Contents

Ackno	vledgments	v
I.	Introduction	1
II.	Health System Definition and Data Sources	3
	A. Definition of a Health System	3
	B. Data Sources	3
III.	Methodology	7
	A. Step 1: Matching and Linking Health Systems Across Data Sources	7
	1. Automated matching process	8
	2. Manual review of possible matches based on name and location	9
	B. Step 2: Matching Hospitals Across Data Sources and Aggregating Counts	11
	1. Identifying possible additional nested relationships for manual review.	11
	2. Aggregating physician and hospital counts within health systems	11
	C. Step 3: Applying Exclusion Criteria	
	D. Step 4: Conducting Final Manual Review of Consolidated List	16
IV.	Variables Included in the Consolidated List	
V.	Limitations	25
	A. Definition of a Health System	25
	1. Hospital Ownership or Comanagement Requirement	
	2. Aggregation Rule	25
	B. Discrepancies Between Data Sources	
	C. Data Collection Methods	
	D. Potential Misalignment of System Definitions	
	E. Mergers and Acquisitions	
	F. Differences Between 2021 and Previous Consolidated Lists	27
	lix A. OneKey and AHA Methodologies	
	lix B. Automated Matches	
	lix C. Insurance Product Data and Methods	
	lix D. Nursing Home Data and Methods	
	lix E. Data Dictionarylix F. Data Sources Not Used	4 / 49

Tables

II.2	Comparison of the Compendium's health system definition with OneKey	
	and AHA data	4
II.3	Number of systems contained in each data source	
III.1	Examples of manually matched health systems	
III.2	Summary of matching results	10
III.3	Data sources for generating aggregated counts of physicians and hospitals	
III.4	Definition of exclusion criteria by data source	15
III.5	Number of systems excluded from the consolidated list	16
III.6	Systems excluded in the final manual review	17
III.7	Final consolidated list	18
IV.1	Health system types	21
IV.2	Health system attributes included in the systems list	23
V.1.	Examples of discrepancies in physician counts across data sources	
Figu	ıres	
III.1	Automated and manual matching process	8

Acknowledgments

We would like to acknowledge a number of organizations and individuals who provided support and guidance during the development of the Compendium:

- AHRQ: Mike Furukawa, Dan Miller, Leeann Comfort, Jay Crosson, and Ling Lingrui
- The Centers for Medicare & Medicaid Services (CMS)
- Data vendors: IQVIATM and the American Hospital Association (AHA)
- Mathematica staff: Miaomiao Shen, Thomas Rietz, Genna Cohen, Charles Bush, Caroline Mack, Rachel Machta, Ken Peckham, Monica Farid, and Sarah Anderson



I. Introduction

In 2015, the Agency for Healthcare Research and Quality (AHRQ) created the Comparative Health System Performance (CHSP) Initiative to study how healthcare systems promote evidence-based practices in delivering care. AHRQ's goal is to understand the factors that affect health systems' use of patient-centered outcomes research (PCOR) and to identify best practices in disseminating and using PCOR.

AHRQ supports the ongoing work of the CHSP initiative by providing the Compendium of U.S. Health Systems, a list of health systems in the United States with details about their structure, staffing, and program participation. The Compendium is available on the AHRQ website: https://www.ahrq.gov/chsp/index.html.

This document summarizes the methods used to create the list of systems in the 2021 Compendium. To differentiate the systems-specific files from the broader set of Compendium products, we refer to this file as the systems list. In Section II, we outline the definition of a health system and describe the IQVIA OneKeyⁱ data and the American Hospital Association (AHA) Annual Survey Database that were used to create the list of systems. In Section III, we present the methodology used to create the systems list. In section IV, we describe the variables used to identify system attributes. Finally, in Section V, we present the limitations of the 2021 methodology, and we outline changes from the 2018 methodology.

ⁱ IQVIA maintains two integrated databases relevant to the study of health system performance under the umbrella of Healthcare Relational Services: OneKey Organizations, formerly known as HCOS, and OneKey Professionals, formerly known as HCPS. Throughout the document, we refer to these databases jointly as the OneKey data with the exception of Appendix A, in which we use the full names of both OneKey databases because we describe how they are related to each other.



II. Health System Definition and Data Sources

A. Definition of a Health System

The Agency for Healthcare Research and Quality (AHRQ) uses the following definition of a health system for the Compendium:

A health system includes at least one hospital and at least one group of physicians that provides comprehensive care (including primary and specialty care) who are connected with each other and with the hospital through common ownership or joint management. ii

This definition is further operationalized as requiring that a health system:

- 1. Include at least one non-Federal acute care hospital,
- 2. Include, in total, at least 50 physicians, and
- 3. Include at least 10 primary care physicians.

While the requirement that a system include an acute care hospital excludes provider organizations that nonetheless provide comprehensive management of their patient populations, this definition is consistent with those used in the source data provided by IQVIA and AHA.

Organizations included in the systems list are aggregated to their highest level of ownership. For example, a national parent system operating subsidiaries in regional markets is reported as a national system. The subsidiary systems do not appear in the systems list. As such, the systems list does **not include all systems operating in specific states or local markets.**

Because of these aggregation rules, it is also possible that a parent system does not meet the Compendium definition of a system in each market where it operates. For example, a system or a subsidiary may operate a hospital that is not co-owned or jointly managed with a group of local physicians, but the parent system can still meet the Compendium definition of a system based on other subsidiaries.

B. Data Sources

The systems list is based on the IQVIA OneKey and AHA Annual Survey databases because these sources (1) contain health system identifiers; (2) include information on hospitals, outpatient centers (including medical group practice sites), and physicians; (3) are nationally representative; and (4) are current.

The OneKey data include frequently updated information on health systems, physicians, advanced practice clinicians, hospitals, and nursing homes nationwide. They contain system- and facility-level data on staffing, beds, and facility type, as well as physician-level data on specialty and affiliations. Data are collected through a combination of telephone surveys and

ⁱⁱ Foundation models of health system organization are considered a form of joint management. Joint participation in an accountable care organization (ACO) is not by itself indicative of joint management. In addition, "group" is not synonymous with a separately organized medical group. A hospital that employs community-based physicians who provide comprehensive care (but were not organized as a medical group) would be considered a health system.

administrative sources. These data describe relationships between providers and hospitals and group practices; they also describe purchasing and contracting relationships among facilities.

AHA data are based on an annual survey of hospitals in the United States. The AHA Annual Survey Database provides facility-level data on organizational structure, services, staffing, expenses, system affiliations, and physician arrangements.

Appendix A contains a brief overview of the data collection methods for OneKey and AHA. Information about how the Compendium's definition of health system aligns with that of OneKey and AHA is contained in Table II.1.

Table II.1. Comparison of the Compendium's health system definition with OneKey and AHA data

	CHSP	OneKey	AHA
Unit of study	Health systems	Integrated delivery networks (IDNs) identified in the data	Hospital systems
Health system definition	A health system includes at least one hospital and at least one group of physicians that provides comprehensive care (including primary and specialty care) who are connected with each other and with the hospital through common ownership or joint management.	An organization that has direct responsibility for centralizing the purchasing or contracting of its affiliated hospitals and ancillary care facilities; it also offers a continuum of care through services at acute and nonacute sites. An IDN owns, leases, manages, or establishes a purchasing affiliation with two or more healthcare delivery sites. IDNs include at least one acute care hospital and one nonacute organization.	Either a multihospital or a diversified single hospital system. A multihospital system is two or more hospitals owned, leased, sponsored, or contract managed by a central organization.
Required provider types	At least one non-Federal acute care hospital, 50 total physicians, and 10 primary care physicians	At least one hospital and one nonacute care provider	Multihospital or a diversified single hospital
Relationship among entities in system	System owns or manages included providers.	System owns, manages, leases, or establishes purchasing (contracting) affiliations with entities.	System owns, leases, religiously sponsors and/or manages health providers.

The definitions of a health system used in the OneKey and the AHA data are similar to the definition used in the Compendium. They include systems with multiple provider types. Both data sources emphasize inclusion of hospitals, but other included provider types vary. The OneKey and AHA data both focus on system ownership or management of included providers and include purchasing or contracting affiliations.

Because the Compendium uses a different definition of a health system than the OneKey data and AHA Annual Survey Database, manual steps are taken to ensure that the systems list is

4

iii AHA. Fast Facts on U.S. Hospitals, 2022. https://www.aha.org/statistics/fast-facts-us-hospitals. Accessed May 16, 2023.

consistent with the Compendium definition. This alignment process is described in subsequent sections.

Table II.2 presents the time periods reflected in the data and the number of systems included in the data sources before any matching or combining of systems across data sources and exclusions of systems that do not meet the Compendium's definition.

Table II.2. Number of systems contained in each data source

	OneKey	AHA
Year of data used	2021	2021
Number of systems identified	976	408



III. Methodology

Due to differences in in the two data sources, they provide differing counts of health systems, as shown in Table II.2. The variation is due to differences in the underlying definition of health system in each data source, differences in the way that each data source treats subsidiary health systems (standalone vs. nested under a parent health system), and differences in data collection methods.

In this section, we provide a detailed description of the approach we took to combine the two data sources to develop a consolidated list of health systems that meet the Compendium's definition of systems:

- 1. We begin by summarizing the automated and manual techniques we applied to identify and match systems between data sources and create a set of unique systems that are candidates for the final systems list (Step 1).
- 2. We describe how we linked OneKey and AHA data at the hospital level. We also explain how we aggregated physician and hospital counts within parent health systems (Step 2).
- 3. We then summarize the exclusion criteria we applied to further refine the systems list to include only health systems that meet the definition (Step 3).
- 4. We close the section with a description of the final manual review and editing of the systems list (Step 4).

A. Step 1: Matching and Linking Health Systems Across Data Sources

In this section, we describe the approach used to match systems across the two data sources to form a deduplicated list of unique health systems. We first describe the automated matching techniques used to identify health systems and the results from that process. Then, we describe the approach we used to identify possible additional matches that required further review (manual matching) and the results from that process. Figure III.1 provides a high-level depiction of the matching process.

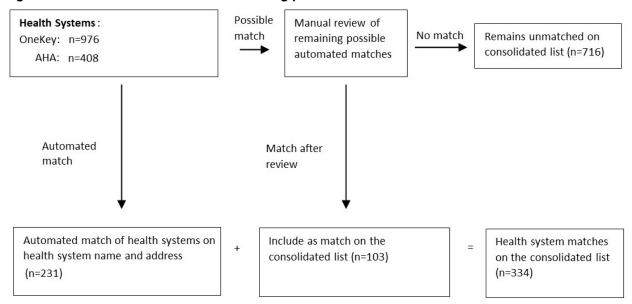


Figure III.1. Automated and manual matching process

1. Automated matching process

We compared names of health systems to identify systems that matched across the two data sources. We first processed the names by:

- Removing all punctuation,
- Converting all text to uppercase,
- Removing "the," "and," and "of" from health system names,
- Removing "inc," "corp," "corporation," and "company" from health system names, and
- Normalizing common terms (that is, system = systems, health care = healthcare).

We then identified potential matches in an automated fashion using a combination of name and address matching, via character-string matching and distance-based matching using geocoding, respectively.

We used the SAS COMPGED function to compare the similarity of health system names across data sources. SAS COMPGED generates a score that reflects the number of deletions, insertions, or replacements needed to make two strings match—the lower the score, the better the match. If a string matches exactly, the SAS COMPGED score is zero. Inserting one character to derive a match results in a score of 100. Adding a punctuation character results in a score of 30.

We aggregated the scores for the different deletions, insertions, and replacements needed for health system names or addresses to match to yield a total score. For example, if a health system required the addition of one character to match, the SAS COMPGED score associated with the match would be 100. We considered only those matches between data sources that yielded a SAS COMPGED score of \leq 150, reflecting an extremely close match.

We also used geocoding to determine the linear distance between health system addresses based on the geocoded latitude and longitude of the street addresses of the health systems. When

geocoding based on street address was not feasible, as is the case with post office boxes, we geocoded to the next lowest available level of geography (that is, ZIP Code or city).

If the SAS COMPGED score was ≤150 and the geocoded addresses were within 1 mile of each other, the health systems were considered an exact match. Of those remaining, if the linear distance between health systems' street addresses was less than one-half of a mile, the health systems were considered an exact match, regardless of name. Automated matching resulted in 231 health system matches (see Appendix B).

In addition to matching organizations identified as systems by OneKey and AHA, we matched unmatched systems in the AHA data to owner subsidiaries (that is, entities that are below the system level in the OneKey hierarchy of organizations) of unmatched systems in the OneKey data. The rationale for this step is that the name and address of an AHA system may be more similar to the name and address of an owner subsidiary in OneKey rather than the name and address of the parent system. This process identified six possible matches, all of which we identified as valid matches. In these cases, we linked the AHA system to the parent system in OneKey.

2. Manual review of possible matches based on name and location

We used the SAS COMPGED scores and distances between systems to identify additional possible matches for manual review. We manually reviewed health systems with the following characteristics:

- Possible matched systems within 0.5 miles of each other
- Possible matched systems with a SAS COMPGED score ≤150 but greater than 1 mile apart and in the same city
- Possible matched systems with a SAS COMPGED score >150 and ≤500 and in the same city and State
- Possible matched systems with a SAS COMPGED score ≤150 on truncated names (to increase the likelihood of a match based on the beginning portion of the name) and in the same State
- Possible matched systems within 10 miles of each other
- Possible matched systems in the same ZIP Code area or the same city

Manual review included comparison of the full system name and all address information associated with a health system (that is, street and mailing addresses). As part of the manual review, we conducted web searches to assist in identifying matches. When searching, we looked not only for name and address information but also for information about the health system's various locations, the breadth of the health system's services, and evidence of mergers or acquisitions.

The most useful approach to access this information was to select the "About" or "History" link on the health system's website. Historical information about systems and relationships between systems helped us understand discrepancies in the data—for example, at times the data sources count mergers or acquisitions that were announced in 2021 but were not finalized until 2022, which we would learn about via web searching.

Table III.1 contains examples of manual matching using OneKey–AHA data. Sanford Health has a SAS COMPGED score of 0 across the two data sources, meaning that names matched exactly. However, it failed the automated match because the distance between the address listings of the two identically named systems is greater than 1 mile.

Allina Health had the same address in both datasets. However, it failed the automated match because its SAS COMPGED score was 500.

In the third case, Penn Medicine, a SAS COMPGED score of 500 was also generated. Penn Medicine and University of Pennsylvania Health System were in close proximity (1.1 miles) but not clearly a match based solely on name. Thus, we conducted a web search for University of Pennsylvania Health System and found that it is "doing business as" Penn Medicine, resulting in another match.

Table III.1. Examples of manually matched health systems

OneKey Health System Name	AHA Health System Name	Distance	SAS COMPGED Score
Sanford Health	Sanford Health	5.0	0
Allina Health System	Allina Health	0	500
Penn Medicine	University of Pennsylvania Health System	1.1	500

The manual review of the possible health system matches identified through the automated process yielded an additional 103 confirmed matches.

Summary of final automated matches. We identified 334 health system matches, 231 through automated means and 103 through automated means with manual review. After this phase of matching, 716 unmatched health systems remained (Table III.2).

Table III.2. Summary of matching results

Data	N
Number of health systems matched	334
Number of health systems unmatched	
OneKey only	642
AHA only	74
Total unmatched	716
Total health systems	1,050

B. Step 2: Matching Hospitals Across Data Sources and Aggregating Counts

As we developed the systems list, we were aware that some medium and large health systems have smaller, geographically defined health systems nested within them. In developing the systems list, we referred to the nested health systems as subsystems within parent systems. We identified possible nested relationships through automated hospital-to-hospital matching across data sources, with subsequent manual review.

1. Identifying possible additional nested relationships for manual review

Hospital-to-hospital matching. We also matched hospitals across data sources, using CMS Certification Number (CCN). The purpose of this match was to identify health systems with previously unidentified relationships, including subsystem to parent system relationships. This step was particularly useful in identifying health systems that merged or were acquired by another health system. For example, in a few cases, a hospital name matched across two data sources, but the health system name for the two hospitals differed. Through web searching, we determined that one system acquired the other or the two health systems merged. In these cases, we updated the names to reflect the correct updated health system name. For more information about hospital-to-hospital matching, refer to the technical documentation for the 2021 hospital linkage file on the AHRQ CHSP website.^{iv}

2. Aggregating physician and hospital counts within health systems

Once the automated matching and identification of nested relationships were complete, we aggregated the components of parent systems (physicians, outpatient centers, and hospitals) to obtain the total system-level counts before applying exclusion criteria (discussed below in Step 3). First, we assigned hospitals to health systems at the highest level (for example, hospitals of subsystems were assigned to its parent system). We then aggregated physicians, outpatient centers, and hospitals to the highest health system level. For example, we summed the total count of physicians across all hospitals in the health system and applied the count to the health system as the total number of physicians in the health system.

Assigning hospitals to health systems. To assign hospitals to health systems, we applied the following rules:

- 1. First, we deduplicated hospitals between sources based on hospital name and location. This task was needed because not all hospitals in the AHA and OneKey data had CCNs or AHA IDs. We also removed hospitals that did not report a CCN or AHA ID and did not match another hospital based on name or location.
- 2. Hospitals reported as being affiliated with only one health system were assigned to that health system. Of the 6,725 unique hospitals with a CCN or AHA ID reported in the two data sources, several hundred were identified as being in in two or more health systems.

iv The Hospital Linkage File and technical documentation for the COMPENDIUM OF U.S. HEALTH SYSTEMS, 2021, are at https://www.ahrq.gov/chsp/Compendium/index.html.

V Outpatient centers include medical group practice sites, clinics, and other outpatient facility types.

3. We manually reviewed hospitals that were identified as being in more than one health system due to either discrepancies between data sources or multiple systems listed in a single data source to determine the system to which the hospital belonged. In most cases, the multiple systems were in fact the same system with a different name or address or systems that were nested within each other (that is, subsystems and parent systems). In the former case, we updated the systems list to indicate that these systems were a match, and the hospital belonged to this system; in the latter case, we assigned the hospital to the parent system.

In some cases, the systems were system-level joint ventures, in which multiple systems have a formal relationship with a subsystem. In these cases, we assigned the subsystem to one of its two parent systems using the following decision rules (in order):

- When it is clear based on a manual review of systems' websites that one parent system is the majority owner or taking responsibility for running the day-to-day operations of the subsystem, we assign the subsystem to this system.
- In the absence of other information, we assign the subsystem to the system whose headquarters location is closest to the location of the subsystem; that is, we aim to assign local systems over regional or national systems.

The remaining cases were hospital-level joint ventures, in which multiple systems have a formal relationship with a hospital(s). In these cases, we assigned the hospitals using the following decision rules (in order):

- When it is clear based on a manual review of systems' and hospitals' websites that one system is the majority owner or taking responsibility for running the day-to-day operations of the hospital, we assign the hospital to this system.
- In the absence of other information, we assign the hospital to the system whose headquarters location is closest to the location of the hospital; that is, we aim to assign local system over regional or national systems.

Aggregating hospital and physician counts within health systems. The next step after assigning hospitals to health systems was to create the aggregate counts needed to apply the exclusion criteria. This step included an aggregate count of non-Federal general acute care hospitals, all physicians, and primary care physicians. In cases of parent-subsystem relationships, we ensured that the counts for the parents reflected the total counts for the entire system, including the counts of the subsystems that compose the parent system. Table III.3 summarizes the data sources used to generate the aggregate counts.

Counts of the number of physicians affiliated with health systems varied substantially between OneKey and AHA. The variation represents several differences in the physicians included in the counts from the data sources. The highest counts were typically found in OneKey, which is in part because IQVIA attempts to enumerate both hospital-based physicians and those working in office-based practices. We limited the OneKey counts to physicians who had close affiliations with facilities in the system based on conversations with IQVIA staff. These close affiliations are identified as attending for hospitals; staff and treating for long-term care facilities; and all

affiliations for other facility types. This approach excludes physicians from the counts with looser affiliations such as admitting privileges at hospitals. vi

The AHA data do not enumerate individual physicians, but the survey asks about counts of physicians in various hospital-physician relationships; we sum physicians across integrated salary, equity, and foundation models. The data collection methods used by each source to count the number of physicians in a health system are described in Appendix A.

Table III.3. Data sources for generating aggregate counts of physicians and hospitals

Aggregate Counts	OneKey	АНА
Non-Federal general acute care hospital	(1) Not a government or veteranowned/run facility and (2) flagged as an acute care general hospital, critical access hospital, or children's hospital.	(1) Not Department of Defense, Public Health Service, veteran, Federal, Indian Health Service, or Department of Justice facilities and (2) the hospital provides one or more of the following services: general medical and surgical or children's general medical and surgical care or is a critical access hospital or a major or minor teaching hospital based on resident to bed ratio.
Physicians (total)	Aggregate count at the health-system level of all medical doctors and doctors of osteopathy, regardless of specialty who had attending, staff, or treating affiliations with facilities in the system.	Aggregate count of medical doctors and doctors of osteopathy across different hospital-physician alignment models: Integrated Salary Model, Equity Model, and Foundation Model.
Primary care physicians	Aggregate count of all medical doctors and doctors of osteopathy within each health system in the following specialties: adolescent medicine, adolescent medicine/internal medicine, family medicine, family medicine, family medicine, family medicine, geriatrics, general practice, general preventive medicine, internal medicine/family medicine, internal medicine/geriatric medicine, internal medicine/pediatrics, internal medicine/preventive medicine, or pediatrics.	Variable not available ^a

^a AHA includes data on the number of employed and contract primary care physicians with privileges at a given hospital. We do not use those data when counting primary care physicians in systems for two reasons: (1) they may not be comparable to how we count total physicians in AHA data, and (2) they may not be comparable to how we count primary care physicians in OneKey, in which we include physicians who are directly affiliated with systems (that is, not only through their affiliations with hospitals).

^{vi} Although we include physicians' affiliations with all facility types in systems, the vast majority of the physicians in systems had affiliations with hospitals or outpatient centers (for example, clinics, medical groups, and outpatient surgical centers).

C. Step 3: Applying Exclusion Criteria

Through the data sources described above, we identified the hospitals and physicians included in each system (see Tables II.1 and III.3 for more detail regarding the methods each data source uses to identify the hospitals and physicians in systems) consistent with the Compendium's definition of health systems. We then applied criteria that are intended to exclude health systems without a qualifying hospital or lack a sufficient number of physicians to plausibly provide to their patients comprehensive care (including primary and specialty care).

After hospitals were assigned to health systems and aggregate counts of physicians were generated, we sequentially applied three criteria to exclude systems that do not have a qualifying hospital or comprehensive care capability. First, we excluded health systems that did not have at least one non-Federal general acute care hospital based on either data source (Table III.4). Next, we excluded health systems that had insufficient numbers of physicians to plausibly offer a reasonably comprehensive range of services to their patients. Finally, we excluded health systems with only very small numbers of primary care physicians.

For the second exclusion criterion, we chose a total of 50 physicians as the threshold. When we constructed the 2016 systems list of systems, we explored the consequences of lowering or raising the threshold. Web searches of the potential new systems added after lowering the threshold suggested we risked adding some systems offering a limited scope of services in their community. Raising the threshold, we excluded some systems that seemed potentially important healthcare systems in their community. Therefore, we required at least 50 physicians from at least one of the two data sources.

Our approach may result in underrepresentation of health systems serving patients in rural or frontier areas, or other systems that use other networking approaches (including teleconsultation) to provide comprehensive care to their population and thus require fewer physicians in their employ. In developing future releases of the systems list, we may consider different physician thresholds—for example, a lower one for health systems serving primarily rural areas with lower population density and a higher one for those serving more densely populated areas. In addition, we may consider alternative approaches that might more accurately identify systems providing comprehensive care.

Finally, we excluded health systems that had fewer than 10 primary care physicians in the OneKey data. While the estimated size of the population that can be managed by a single primary care physician varies based on patient complexity, range of services provided, and composition of the primary care team, estimates of primary care panel size suggests that a system would need at least 10 primary care physicians to offer basic primary care to 25,000

patients. VII, VIII Increasing the threshold would have excluded some systems that manage practice locations providing primary care services. Therefore, we retained the threshold at 10.

It should be noted that the threshold of 10 primary care physicians may lead to exclusions of some health systems that serve populations smaller than 25,000 or that rely more heavily on advanced practice clinicians to provide primary care services. This threshold might particularly affect the enumeration of health systems serving rural or frontier populations. We may consider these issues in future efforts to refine the list of health systems.

Also, as cited in the preceding section, physician counts vary across data sources. We opted to use the largest counts when applying the exclusion criteria. If one source reported 40 physicians and another reported 70 physicians, we opted to use the count of 70, erring on the side of inclusion rather than exclusion.

Finally, when we constructed the 2016 list of systems, we considered additional criteria, including thresholds for key medical and surgical specialties. We found considerable variability across systems and communities, with no clear pattern that ensured these additional exclusions were helping identify systems providing comprehensive care.

We applied the exclusion criteria for the 2021 consolidated list of systems without regard to whether a system was on the 2020 systems list.

Table III.4. Definition of exclusion criteria by data source

Exclusion Criteria	OneKey	АНА
Non-Federal general acute care hospitals	Health system has no non-Federal general acute care, critical access, or children's hospitals.	Health system has no non-Federal hospitals providing general medical and surgical services for adults or children, no critical access hospitals, and no major or minor teaching hospitals.
Number of physicians	Health system has fewer than 50 medical doctors and/or doctors of osteopathy who had attending, staff, or treating affiliations with facilities in the system.	Health system has fewer than 50 physicians participating in the following: Integrated Salary Model, Equity Model, and/or Foundation Model.

vii Altschuler J, Margolius D, Bodenheimer T, et al. Estimating a reasonable patient panel size for primary care physicians with team-based task delegation. Ann Fam Med 2012;10(5):396–400.

viii Yarnall KS, Pollak KI, Østbye T, et al. Primary care: is there enough time for prevention? Am J Public Health 2003;93(4):635–41.

Exclusion Criteria	OneKey	АНА
Number of primary care physicians	Health system has fewer than 10 medical doctors and/or doctors of osteopathy practicing in the following specialty areas: adolescent medicine, adolescent medicine/internal medicine, family medicine, family medicine, family medicine, family medicine, general practice, general preventive medicine, internal medicine/family medicine, internal medicine/geriatric medicine, internal medicine/pediatrics, internal medicine/preventive medicine, or pediatrics.	Information not available in the AHA data. ^a

^a AHA includes data on the number of employed and contract primary care physicians with privileges at a given hospital. We do not use those data when counting primary care physicians in systems for two reasons: (1) they may not be comparable to how we count total physicians in AHA data, and (2) they may not be comparable to how we count primary care physicians reported in the OneKey data, in which we include physicians who are directly affiliated with systems (that is, not only through their affiliations with hospitals).

Starting with 1,050 health systems reported in Table III.2, we limited the systems list to 1,009 systems after addressing (1) multiple systems that were in fact the same system with a different name or address and (2) subsystems (standalone or joint venture) that were nested within a parent system. From this list of 1,009 systems, we first removed 90 systems that lacked at least one non-Federal general acute care hospital in the United States in both data sources (Table III.5); this excluded systems whose hospitals were solely in U.S. territories. Next, across the remaining 919 health systems, we removed 269 systems that did not have at least 50 physicians in both data sources. Finally, of the remaining 650 systems, we removed 5 that lacked at least 10 primary care physicians in the OneKey data.

Table III.5. Number of systems excluded from the consolidated list

Exclusion Criteria	Data Source	Number of Systems Excluded	Number Remaining
No non-Federal general acute care hospitals	OneKey, AHA	90	919
Fewer than 50 physicians	OneKey, AHA	269	650
Fewer than 10 primary care physicians	OneKey	5	645

D. Step 4: Conducting Final Manual Review of Consolidated List

After completing all matching activities, identifying and implementing nested relationships, and applying exclusion criteria, we manually reviewed the systems list to confirm accurate implementation of the process described above and to identify any obvious misclassification.

In addition, we considered whether the systems list included entities that might not meet the Compendium's definition of health systems even though at least one of the data sources included them as systems and they passed the exclusion criteria. For example, the systems list could include specialty systems, such as those that provide surgical care only. Or the systems list could include hospital management companies that might not provide comprehensive care through

close connections between hospitals and medical groups but provide high-level management or consulting services to hospitals and their medical groups.

In an effort to identify these candidate specialty systems, we examined the list of systems and reviewed the corporate website of entities for which a member of the research team indicated that the system might provide specialty care only. In an effort to identify candidate hospital management companies, we reviewed the corporate website of entities for which the AHA data indicated they had a hospital under contract management and the management organization name matched the system name. We also reviewed systems classified as primarily investor owned (see section IV for a definition of investor owned).

To be retained as a system on the list, the corporation website had to either document: (1) common ownership of at least one acute care general hospital and one group of physicians providing comprehensive primary care and specialty care, or (2) tight joint management of at least one acute care general hospital and one group of physicians providing comprehensive primary and specialty care. For this website review, we defined tight joint management as a foundation model, shared governance (for example, substantially overlapping board membership of a hospital and comprehensive medical group), or explicit co-branding of physicians with the system. We did not consider physician-hospital organizations, by themselves, to represent tight joint management.^{ix}

We also excluded one Federal system that was classified incorrectly as having at least one non-Federal general acute care hospital in the data.

Based on these criteria, 10 systems were excluded from the final systems list, which reduces the number of systems from 645 to 635 (Table III.6).

We note that the systems list may still include hospital management companies. It is not always possible to assess systems' business models based on the information available for our review, and we did not conduct a separate detailed review of each system on the list. Likewise, the systems list may include systems that could be considered specialty care systems, rather than systems devoted to providing comprehensive care for their patient population.

Table III.6. Systems excluded in the final manual review

Excluded System	Reason for Exclusion
Adeptus Health	Specialty care only
AHMC Healthcare, Inc.	Hospital management company
Alliant Management Services	Hospital management company
Great Plains Health Alliance, Inc.	Hospital management company
HealthTechS3	Hospital management company

⁻

ix Note, when creating the 2018 Compendium of U.S. Health Systems, we identified Quorum Health Corporation as a hospital management company, and thus, it was not included in the 2018 systems list. However, through the review of potential hospital management companies for the 2020 and 2021 system lists, we determined that Quorum Health Corporation met the criteria to be retained as a system on the lists in 2020 and 2021. More specifically, we identified that Quorum Health Corporation owned hospitals that had ownership or tight management relationships with a range of physician group practices in 2020 and 2021.

Excluded System	Reason for Exclusion
Indian Health Service	Federal system
KPC Healthcare Inc	Hospital management company
Nuehealth LLC	Hospital management company
QHR	Hospital management company
Surgery Partners, Inc.	Specialty care only

We endeavored to exclude specialty systems through visual inspection and through such means as requiring that at least one data source indicate that the system included at least one general acute care hospital and the system included at least 10 primary care physicians. Nonetheless, it is possible some specialty care-focused systems remain in the final systems list. In developing future releases of the systems list, we will explore additional criteria that might allow us to further examine systems and consider whether they meet the Compendium's definition.

The current systems list contains 635 health systems, 310 matched across the two data sources and 325 unmatched systems (Table III.7).

Table III.7. Final consolidated list

Data	Number of Health Systems	
Matched health systems	310	
Unmatched health systems		
OneKey	323	
AHA	2	
Total health systems	635	

IV. Variables Included in the Consolidated List

The systems list contains the name and location (city, State, and ZIP Code) of each health system we identified through the process outlined above. In addition, we provide the numbers of total physicians, primary care physicians, outpatient centers, and hospitals (see Table III.3).

The systems list also contains contextual variables constructed by linking hospital cost report data available through the Healthcare Cost Report Information System (HCRIS) data. CMS requires Medicare-certified institutional providers to submit annual cost reports, which make up the HCRIS cost report data. HCRIS data are publicly available and contain information on facility characteristics, utilization data, revenue, and charges. The systems list uses HCRIS data for calendar year 2021 (January–December) for individual hospitals and provides summary information calculated at the system level. These variables are described in Tables IV.1 and IV.2. A full data dictionary for the consolidated list is available in Appendix E.

In addition, the systems list contains variables indicating whether systems offered an insurance product and the number of system-affiliated nursing homes. We include summaries of the variables in Table IV.2 and Appendix E. We provide detailed information regarding the data and methods used to construct the insurance product and nursing home variables in Appendices C and D, respectively.

Safety net systems. The systems list provides three indicators related to safety net systems. To identify systems serving low-income and potentially underserved populations, the systems list draws on two common measures used in the literature to define safety net hospitals. First, we flag systems that have at least one hospital with a high disproportionate share hospital (DSH) patient percentage, which is a measure of a hospital's overall caseload of low-income insured patients. Hospitals paid under the Medicare inpatient prospective payment system (IPPS) report the DSH patient percentage to CMS, which uses it to calculate Medicare DSH payments. Systems are categorized as having at least one hospital with a high DSH patient percentage if they have a non-Federal general acute care system hospital in the top quintile of DSH patient percentage among IPPS hospitals.

In addition, the systems list provides two indicators of uncompensated care burden. Uncompensated care is defined as hospitals' total unreimbursed and uncompensated care costs

^x CMS. Cost Reports. https://www.cms.gov/research-statistics-data-and-systems/downloadable-public-use-files/cost-reports/. Accessed May 24, 2023.

xii For non-Federal general acute care system hospitals not matching 2021 data, we used HCRIS data for calendar year 2020. In our final systems list, 93 percent of non-Federal general acute hospitals with a CCN or AHA ID have HCRIS data. Three systems are missing HCRIS data for all of their non-Federal general acute hospitals.

xii The DSH patient percentage is equal to the sum of the percentage of Medicare inpatient days attributable to patients eligible for both Medicare Part A and Supplemental Security Income (SSI), and the percentage of total inpatient days attributable to patients eligible for Medicaid but not Medicare Part A. The DSH patient percentage is defined as: DSH Patient Percent = (Medicare SSI Days/Total Medicare Days) + (Medicaid, Non-Medicare Days/Total Patient Days). https://www.cms.gov/Medicare/Medicare-Fee-for-Service-Payment/AcuteInpatientPPS/dsh.html. Accessed May 24, 2023.

(including charity care for uninsured and insured patients) as well as bad-debt expenses. xiii Uncompensated care burden is calculated as the ratio of uncompensated care to total operating expenses. Systems are categorized as having at least one hospital with a high uncompensated care burden if they have a non-Federal general acute care hospital in the top quintile of uncompensated care burden (the ratio of total uncompensated care to total operating expenses for an individual system hospital).

We also calculated a measure of systemwide uncompensated care burden defined as the ratio of total uncompensated care to total operating expenses across systems' non-Federal general acute care hospitals. Systems are flagged as having *systemwide uncompensated care burden* if they are in the top quintile of uncompensated care burden among U.S. health systems.

Teaching intensity. The systems list also includes three indicators of teaching intensity. Using system hospitals' ratio of residents to beds, systems are categorized as a *system that includes at least one major teaching hospital* if the system has at least one non-Federal general acute care hospital with a high (≥ 0.25) resident-to-bed ratio. Systems are categorized as a *system that includes at least one very major teaching hospital* if the system has at least one non-Federal general acute care hospital with a very high (≥ 0.60) resident-to-bed ratio. xiv

To categorize systems based on their systemwide teaching intensity, we calculated a measure of systemwide resident-to-bed ratio defined as total residents divided by total beds across systems' non-Federal general acute care hospitals. Using this measure, *systemwide teaching intensity* is categorized as nonteaching, minor teaching, or major teaching based on their systemwide resident-to-bed ratio. As noted in Table IV.1, a minor teaching system is defined as a resident-to-bed ratio greater than zero but less than 0.25 across system non-Federal general acute care hospitals. A major teaching system is defined as a resident-to-bed ratio greater than or equal to 0.25 across member hospitals. Systems with no residents reported among member non-Federal general acute care hospitals are considered nonteaching systems.

Children's systems. We also report on the degree to which a system primarily serves children. Children's hospitals are identified if the hospital facility type was listed as children in HCRIS. xv To create a system measure, we calculated a ratio of system beds in children's general acute care hospitals to total system beds in general acute care hospitals. Specifically, systems are categorized as having no children's hospitals, having at least one children's hospital but not predominantly delivering care at children's hospitals, or predominantly delivering care at

xiii Bad-debt expenses include the cost of non-Medicare and nonreimbursable Medicare bad-debt expenses.

xiv Thresholds used to identify hospitals with high teaching intensity were selected to align with previous literature, including Patel MS, Volpp KG, Small DS, et al. Association of the 2011 ACGME resident duty hour reforms with mortality and readmissions among hospitalized Medicare patients. JAMA 2014;312(22):2364–73.

xv Some children's hospitals do not care for a substantial number of Medicare patients and may not file Medicare cost reports. This finding was noted by the Medicaid and CHIP Payment and Access Commission in their February 2016 report to Congress available here: https://www.macpac.gov/wp-content/uploads/2016/01/Report-to-Congress-on-Medicaid-DSH.pdf. Accessed May 24, 2023. Thus, children's systems may be underreported in the systems list.

children's hospitals. Systems are categorized as predominantly delivering care at children's hospitals if a majority of hospital beds in the system are in children's hospitals.^{xvi}

Investor-owned systems. The systems list also provides information on whether the hospitals in the system are primarily investor owned. If most non-Federal general acute care beds in the system are in investor-owned hospitals, the system is categorized as predominantly investor owned (as noted in Table IV.1). Investor-owned hospitals are those in which the control or ownership status of the hospital is listed as proprietary (individual, corporation, partnership or other) in HCRIS. xviii

Health system attributes. We describe additional health system attributes included in the systems list in Table IV.2. These variables describe the number of hospitals (acute and total), beds, discharges, and full-time-equivalent interns and residents per system. These variables are summed across system hospitals for all non-Federal general acute care hospitals. The systems list also includes the number of total physicians, primary care physicians, and outpatient centers per system. In addition, the systems list includes an indicator for multistate systems. Specifically, systems are categorized as having hospitals in a single State, two States, or three or more States. This variable includes all member hospitals, even if the member hospital is not acting as a local system in the market in which it is operating.

Finally, the systems list includes variables that indicate: (1) whether systems offered an insurance product, including any insurance product, a Medicare Advantage (MA) plan, a Medicaid Managed Care plan or a Health Insurance Marketplace plan and (2) the count of nursing homes affiliated with each system.

Table IV.1. Health system types

System Type Variables	Definition	
System includes at least one hospital with a high DSH patient percentage	The DSH patient percentage is defined as: DSH Patient Percentage = (Medicare SSI days/total Medicare days) + (Medicaid, non-Medicare days/total days). Hospitals paid under the IPPS report the DSH patient percentage to CMS, which uses it to calculate Medicare DSH payments. It is a measure of the hospital's overall caseload of low-income insured patients. Systems are categorized as having at least one hospital with a high DSH patient percentage if they have a non-Federal general acute care system hospital in the top quintilexviii of DSH patient percentage among IPPS hospitals.	

xvi We identified two systems (Shriners Hospitals for Children and East Tennessee Children's Hospital Association) with missing values in HCRIS for the relevant variables for their hospitals as predominantly delivering care at children's hospitals based on a review of the systems' websites. In addition, we reviewed all non-Federal general acute care hospitals with CCNs and missing HCRIS data for "child" in the hospital name. We identified any systems with at least one such hospital with "child" in the hospital name as having at least one children's hospital but not predominantly delivering care at children's hospitals. This approach resulted in changing the values for seven systems.

xvii We compared HCRIS data on investor-owned status to AHA data on investor-owned status for individual hospitals. For cases in which the two data sources disagreed, we considered the hospital to be not investor owned. xviii Quintiles are used to align with prior health services research on defining the safety net, including: Office of the Assistant Secretary for Planning and Evaluation. Social risk factors and performance under Medicare's Value-Based Purchasing Programs: a report required by the Improving Medicare Post-Acute Care Transformation (IMPACT) Act of 2014. Washington, DC: U.S. Department of Health and Human Services; December 2016.

System Type Variables	Definition	
System includes at least one hospital with a high uncompensated care burden	Uncompensated care is defined for system hospitals as the sum of charity care and bad-debt expense adjusted by the hospital-specific ratio of cost to charges. Uncompensated care burden is calculated as the ratio of uncompensated care to total operating expense. Systems are categorized as having at least one hospital with a high uncompensated care burden if they have a non-Federal general acute care hospital in the top quintile of uncompensated care burden (the ratio of total uncompensated care to total operating expense for a non-Federal general acute care hospital).	
Systemwide uncompensated care burden	Uncompensated care is defined for the system as the sum of system hospitals' charity care and bad-debt expense adjusted by the hospital-specific ratio of cost to charges. The systemwide uncompensated care burden is calculated as the ratio of total uncompensated care to total operating expense across systems' non-Federal general acute care hospitals. Systems are flagged if they are in the top quintile of uncompensated care burden among U.S. health systems.xix	
System includes at least one major teaching intensity hospital	Systems are categorized as having at least one major teaching intensity hospital if they have at least one non-Federal general acute care hospital with a resident-to-bed ratio greater than or equal to 0.25.	
System includes at least one <i>very major</i> teaching intensity hospital	Systems are categorized as having at least one very major teaching intensity hospital if they have a non-Federal general acute care hospital with a resident-to-bed ratio greater than or equal to 0.60.	
Systemwide teaching intensity	Systems are categorized as nonteaching, minor teaching, or major teaching. A minor teaching system is defined as a resident-to-bed ratio greater than zero but less than 0.25 across the non-Federal general acute care system hospitals. A major teaching system is defined as a resident-to-bed ratio greater than or equal to 0.25 across non-Federal general acute care system hospitals. Systems with no residents reported among non-Federal general acute care system hospitals are considered nonteaching systems.	
Degree to which system serves children only	Systems are categorized as having no children's hospitals, having at least one children's hospital but not predominantly delivering care at children's hospitals, or predominantly delivering care at children's hospitals. Systems are categorized as predominantly delivering care at children's hospitals if a majority of non-Federal general acute care hospital beds in the system are in children's hospitals.	
System is predominantly investor owned	Systems are categorized as predominantly investor owned if a majority of non-Federal general acute care hospital beds in the system are in investor-owned hospitals.	

_

xix This definition extends work from previous literature on defining safety net hospitals, including Zuckerman S, Bazzoli G, Davidoff A, et al. How did safety-net hospitals cope in the 1990s? Health Aff 2001;20(4):159-68; and Bazzoli GJ, Kang R, Hasnain-Wynia R, et al. An update on safety-net hospitals: coping with the late 1990s and early 2000s. Health Aff 2005;24(4):1047–56. In these studies, high uncompensated care burden for hospitals was defined as the top decile of uncompensated care burden.

Table IV.2. Health system attributes included in the systems list

Health System Attributes	Definition	
Number of hospitals in systems	Provides a systemwide count of system hospitals of any type (including general, specialty, rehabilitation, and psychiatric) reported with a CCN or AHA ID in one or both data source.	
Number of general acute care hospitals in systems	Provides a systemwide count of non-Federal general acute care system hospitals (defined in Table III.3) reported with a CCN or AHA ID in one or both data source.	
Number of total physicians	Provides a systemwide count of system physicians (defined in Table III.3). We report the largest number of physicians reported between the two data sources to be consistent with the values used for the exclusion criteria.	
Number of primary care physicians	Provides a systemwide count of system primary care physicians (defined in Table III.3). If a system was identified by AHA only (not also OneKey), then the number of primary care physicians is missing.	
* The variable name in the system file is grp_cnt.	Provides a systemwide measure of the count of outpatient centers. We report the number of outpatient centers reported in the OneKey data (AHA data does not report the count of outpatient centers). In the OneKey data, outpatient centers include facilities such as medical group practice sites, health clinics, and imaging centers. Medical groups are outpatient healthcare centers that provide general and/or specialized services to patients. Typically, they comprise two or more prescribers and one to many nonprescribers, such as nurses and medical technicians.	
Multistate system	Systems are categorized as having system hospitals located in one State, having system hospitals located in two States, or having system hospitals located in three or more States. System hospitals were counted if they were reported with a CCN or AHA ID in one or both of the two data sources. The State for each hospital reflects the address listed in HCRIS unless that information was not available, in which case it reflects the address reported in the AHA or OneKey data, in that order.	
Number of beds in systems	Provides a systemwide measure of the total count of hospital beds in the system in non-Federal general acute care hospitals according to HCRIS.	
Number of discharges in systems	Provides a systemwide measure of the total count of hospital discharges in the system from non-Federal general acute care hospitals according to HCRIS.	
Number of residents in systems	Provides a systemwide measure of the total count of full-time- equivalent interns and residents in the system in non-Federal general acute care hospitals according to HCRIS.	
System offers any insurance product	Indicates whether any of a system's non-Federal general acute care hospitals reported in the AHA data that the hospital or its system owns or jointly owns a health plan, or whether the hospital or its system has a joint venture or significant partnership with an insurer.	
System offers an MA product	Indicates whether any of a system's non-Federal general acute care hospitals reported in the AHA data that the hospital or its system offers an MA plan via ownership or joint venture.	

Health System Attributes	Definition	
System offers a Medicaid managed care product	Indicates whether any of a system's non-Federal general acute care hospitals reported in the AHA data that the hospital or its system offers a Medicaid managed care plan via ownership or joint venture.	
System offers a Health Insurance Marketplace product	Indicates whether any of a system's non-Federal general acute ca hospitals reported in the AHA data that the hospital or its system offers a Health Insurance Marketplace plan via ownership or joint venture.	
Number of system-affiliated nursing homes	Provides a systemwide count of the number of system-affiliated nursing homes in the OneKey data.	

AHA = American Hospital Association Annual Survey Database; CMS = Centers for Medicare & Medicaid Services; MA = Medicare Advantage; OneKey = IQVIA OneKey Organizations, formerly known as HCOS, and OneKey Professionals.

V. Limitations

Stakeholders should consider the limitations of the methodology when using the systems list.

A. Definition of a Health System

1. Hospital Ownership or Comanagement Requirement

The Compendium definition of a health system excludes health systems that do not own hospitals. This approach excludes physician organizations that provide comprehensive management of their patient populations without an ownership or comanagement relationship with a hospital. In addition, the thresholds set for physician numbers may result in the exclusion of health systems using advanced practice clinicians, tele-consultation, or other innovative collaborations to provide comprehensive care to their population. This issue may be especially relevant to systems in rural and frontier communities.

2. Aggregation Rule

Health systems are aggregated to their highest level of ownership. For example, a national parent system operating subsidiaries in regional markets is reported as a national system. The subsidiary systems do not appear in the systems list. As such, **the systems list does not include all systems operating in specific states or local markets.** Because of these aggregation rules, it is also possible that a parent system does not meet the Compendium definition of a system in each market where it operates. For example, a system or a subsidiary may operate a hospital that is not co-owned or jointly managed with a group of local physicians, but the parent system can still meet the Compendium definition of a system based on other subsidiaries.

B. Discrepancies Between Data Sources

There are discrepancies between systems' attributes as reported in the OneKey and AHA data sources. The differences include the number of physicians in some systems appearing in both the OneKey and AHA data. **X Table V.1 provides the largest discrepancies in physician counts between the two data sources. The discrepancies are partially due to the inclusion of hospital staff physicians in the OneKey data. In addition, IQVIA uses Drug Distribution Data that enable quick identification of new organizations to investigate and potentially add to their database. **XXI* Therefore, the OneKey data report the highest number of physicians for the vast majority of systems. The differences in the way the data are collected, the sets of physicians included in the data, and the types of physician-system relationships reported in the data also contribute to the discrepancies (Table III.3).

xx Note, the physician counts reflect some double counting of physicians, as physicians can be attributed to more than one system.

xxi Information on the data collection methods was gathered through a conversation with staff at QuintilesIMS on May 19, 2017 and reviewed for accuracy by IQVIA in 2019.

Table V.1. Examples of discrepancies in physician counts across data sources

Health System	OneKey	AHA
Kaiser Permanente	24,888	2,842
Hospital Corporation of America, Inc.	14,610	179
CommonSpirit Health	14,820	690

C. Data Collection Methods

Each data source has its own proprietary methodology for collecting data. However, both the OneKey and AHA data rely on some self-reporting by representatives at hospitals and medical groups (see Appendix A). For example, IQVIA links professionals to organizations via a combination of a proprietary address algorithm and a manual process. IQVIA periodically calls practices and asks the practice managers to confirm or update the accuracy of the information contained within their database and uses hospital web data to enumerate physicians within hospitals once the hospital confirms the website is current.

AHA data are derived from a cross-sectional survey of more than 6,200 hospitals operating in the United States. Respondents self-report the characteristics and attributes of their hospital, including counts of affiliated physicians. As with all self-reported data, the accuracy of the information depends on the knowledge of the respondent, the salience of the task to the respondent, and the meaning the respondent ascribes to key terms such as affiliation and ownership.

D. Potential Misalignment of System Definitions

It is difficult to determine the exact nature of the relationships between systems and their members to determine whether an entity meets the Compendium's definition of a health system. For example, while we removed a handful of hospital management companies that were determined to not meet the definition, it is possible that the current systems list contains other such companies that were not found during the manual review.

Similarly, the data identify several systems as having a general acute care hospital that appears to focus on delivering specialty care to a select population, which might mean the system is not providing comprehensive care according to the definition. While we refine each data source's list of systems to align with the Compendium definition, the systems list is reliant on the data sources' definitions for identifying most systems.

E. Mergers and Acquisitions

The systems list reflects health systems in the United States at the end of 2021. However, since OneKey and AHA data vary in the periodicity of their updates, lags may occur in updating changes to systems, such as mergers, acquisitions, and name changes, that occurred before the end of 2021.

Through the process of merging the two data sources and developing the systems list, we identified a host of health systems that were acquired by or merged with other systems, and it is possible that some additional transactions are not captured. The calendar year 2021 represented

by the systems list aligns with the periods covered by the data sources, with some level of updating accomplished through manual review of select systems.

F. Differences Between 2021 and Previous Consolidated Lists

Mid-year in 2021, IQVIA enhanced their methodology for assigning physicians' affiliations with health systems through hospitals. Of particular importance to the systems list, these updates to IQVIA's business rules resulted in some physicians being recategorized from attending affiliations to other affiliations and, vice versa, from other affiliations to attending. As mentioned above, we include attending affiliations with systems through hospitals but not other affiliations (for example, admitting affiliations).

The number of physicians moved from attending to other affiliations was roughly equal to those moved in the opposite direction from other affiliations to attending. Three systems no longer met the 50-physician minimum threshold and were therefore not included in the 2021 systems list: College Health Enterprises Inc (HSI00000234), Graham Health System (HSI00001310), and Jefferson Healthcare (HSI00000526). One system was not included because it no longer met the required number of primary care physicians: San Antonio Regional Hospital (HSI00000954).

We updated the approach to calculating system counts of physicians from the AHA data in the 2020 and 2021 system lists. In the 2016 and 2018 lists of systems, we summed the reported numbers of physicians across all hospitals in each system. However, hospitals have the option of reporting physician counts for their hospital (which is the most common option chosen) or the entire health system, and more than one hospital in a system can report the system-level count. Thus, we revised the approach to calculating physician counts from the AHA data to use the system-level count if any of a system's hospitals report at the system level.

If more than one hospital reports a system-level count, and the counts differ, we use the larger of the two counts. If the hospitals in a system report a mix of hospital- and system-level counts, we use whichever is larger: the largest value of system-level counts or the sum of the hospital-level counts. If none of a system's hospitals report a system-level count, we sum the hospital-level counts as done previously in the 2016 and 2018 lists of systems. Note, we only report the count of physicians from the AHA data for 18 systems. We report the count of physicians from the OneKey data for all other systems.

In contrast to the 2018 systems list, this version of the 2021 systems list does not include variables on systems' participation in alternative payment models or contract numbers for systems' Medicare Advantage plans. In addition, the 2021 systems list does not include systems' counts of nurse practitioners and physician assistants. IQVIA updated the approach they use to identify nurse practitioners' and physician assistants' affiliations with health systems through hospitals. The revised approach to identifying system affiliations prevents us from calculating systems' counts of nurse practitioners and physician assistants that are directly comparable to

the counts included in the 2018 systems list. *xxii Thus, we excluded the counts from this version of the 2021 systems list.

For the insurance product variables, in cases in which a hospital was missing 2021 data, we used responses from the 2020 AHA data to fill in the relevant information. This strategy is consistent with the approach used in the 2018 systems list. In contrast, we did not fill in missing 2020 Compendium information with 2019 AHA data.

Finally, although the underlying data did not change and we did not change the way the system-level group count variable is calculated in 2020 and 2021 compared with the 2016 and 2018 system lists, we revised the way we describe the contents of the counts in the technical documentation for the 2020 systems file and throughout this document. The counts include outpatient centers as defined in the OneKey data. While they are primarily medical group practice sites, outpatient centers also include other facility types, such as health clinics and imaging centers. The group count variable is consistent across all years; only the description has been updated to better reflect the organizations included in the counts.

xxii When compared to the change in physician affiliations discussed above, the change in approach to defining nurse practitioner and physician assistant affiliations affected more clinicians, and the change in the latter has a substantial effect on system-level counts of nurse practitioners and physician assistants.

Appendix A. OneKey and AHA Methodologies

IQVIA maintains two integrated databases relevant to the study of health system performance under the umbrella of Healthcare Relational Services (HCRS). The first, the Healthcare Professional Services (OneKey Professionals) database, focuses on health professionals (for example, physicians, residents, and advanced practice clinicians, such as nurse practitioners and physician assistants) and contains healthcare administrators.

IQVIA maintains OneKey Professionals by using manual stewardship and updates from industry source data (including American Medical Association, CMS' National Plan and Provider Enumeration System [NPPES], State Controlled Substance Registration, Drug Enforcement Administration [DEA] identifier, and other established industry source data). OneKey Professionals providers are integrated into the OneKey Organizations database, the second of the two OneKey databases.

The providers in OneKey Professionals are bridged to the organizations in OneKey Organizations as provider affiliations via a combination of a proprietary address intelligence algorithm and manual stewardship, in which individual provider addresses are processed against organizations in OneKey Organizations through established business rules to create a provider affiliation.

OneKey Professionals addresses are run through proprietary address intelligence software and given a rank from negative 5 to 10. A rank of 6 or higher triggers an attempt to match to organizations in OneKey Organizations. Most professionals in OneKey Professionals will have at least one address with a score of 6 or higher.

The OneKey Organizations data we used to create the 2020 systems list contains information on nearly 600,000 outpatient centers, hospitals, nursing homes, accountable care organizations (ACOs), and other organizations. Fields include organizational characteristics such as bed count, provider counts, health information technology infiltration, and finances.

OneKey Organizations is periodically verified via telephone; the timing of verification calls varies by organization type. Each time a medical group practice is verified, so too are the providers within that group. For hospital verification, IQVIA confirms with hospitals that their website is up to date. Then, IQVIA uses web-based information to determine which providers are affiliated with that hospital. They also break down affiliation types for physicians' relationships to hospitals—attending or admitting. All relationships between organizations in OneKey Organizations are researched and the relationship is verified with both entities to confirm that a relationship exists and to determine the nature of the relationship.

AHA fields an annual cross-sectional survey of the more than 6,200 U.S. hospitals; the survey typically has a response rate of more than 80 percent. The objective of the survey is to track and monitor the evolution of new systems of care, care coordination functions, and various payment models used in providing care to a population as they are experienced by hospitals. Data are supplied by hospital administrators online, as well as by paper. Although the survey has a cross-sectional design, the unique hospital identifier (AHA ID) can be used for cohort studies to

monitor changes in hospitals over time. Data from the survey are stored in the AHA Annual Survey Database.

The AHA survey provides several mechanisms for identifying healthcare delivery systems. The data may be used to identify horizontally integrated hospitals, identify hospitals that have vertical relationships with physicians, and characterize the nature of these relationships in a health system taxonomy. The relationships include hospital affiliations with physicians through integrated salary models or equity models; medical group or physician ownership of hospitals; hospital participation in foundation models; and hospital-physician alignment through management services organizations and physician hospital organizations. In creating the systems list, we used a system membership variable that identifies multihospital and diversified single hospital healthcare systems.

Appendix B. Automated Matches

OneKey health system name	OneKey health system address	AHA health system name	AHA health system address
ADVENTIST HEALTHCARE	820 W DIAMOND AVE, GAITHERSBURG, MD, 20878	Adventist HealthCare	820 WEST DIAMOND AVENUE, Gaithersburg, MD, 20878
ADVENTHEALTH	900 HOPE WAY, ALTAMONTE SPRINGS, FL, 32714	AdventHealth	900 HOPE WAY, Altamonte Springs, FL, 32714
ADVOCATE AURORA HEALTH	3075 HIGHLAND PKWY, DOWNERS GROVE, IL, 60515	Advocate Aurora Health	3075 HIGHLAND PKWY SUITE 600, Downers Grove, IL, 60515
ALLINA HEALTH	2925 CHICAGO AVE, MINNEAPOLIS, MN, 55407	Allina Health	2925 CHICAGO AVENUE, Minneapolis, MN, 55407
ATLANTICARE	2500 ENGLISH CREEK AVE, EGG HARBOR TOWNSHIP, NJ, 8234	AtlantiCare	2500 ENGLISH CREEK AVENUE, BUILDING 500, Egg Harbor Township, NJ, 8234
BAPTIST HEALTH CARE	1717 N E ST, PENSACOLA, FL, 32501	Baptist Health Care Corporation	1717 NORTH 'E' STREET, Pensacola, FL, 32501
BAPTIST HEALTH	9601 BAPTIST HEALTH DR, LITTLE ROCK, AR, 72205	Baptist Health	9601 BAPTIST HEALTH DRIVE, Little Rock, AR, 72205
CAPE COD HEALTHCARE INC	27 PARK ST, HYANNIS, MA, 2601	Cape Cod Healthcare, Inc.	27 PARK STREET, Hyannis, MA, 2601
EMANATE HEALTH	210 W SAN BERNARDINO RD, COVINA, CA, 91723	Emanate Health	210 WEST SAN BERNARDINO ROAD, Covina, CA, 91723
COMMUNITY HEALTH SYSTEMS INC	4000 MERIDIAN BLVD, FRANKLIN, TN, 37067	Community Health Systems, Inc.	4000 MERIDIAN BOULEVARD, Franklin, TN, 37067
MEDISYS HEALTH NETWORK	8900 VAN WYCK EXPY, JAMAICA, NY, 11418	MediSys Health Network	8900 VAN WYCK EXPRESSWAY, Jamaica, NY, 11418
JEFFERSON HEALTH	111 S 11TH ST, PHILADELPHIA, PA, 19107	Jefferson Health	1101 MARKET STREET, 31ST FLOOR, Philadelphia, PA, 19107
MCLAREN HEALTH CARE CORP	1 MCLAREN PKWY, GRAND BLANC, MI, 48439	McLaren Health Care Corporation	3373 REGENCY PARK DRIVE, Grand Blanc, MI, 48439
MYMICHIGAN HEALTH	4000 WELLNESS DR, MIDLAND, MI, 48670	MyMichigan Health	4000 WELLNESS DRIVE, Midland, MI, 48670
NORTHWELL HEALTH	2000 MARCUS AVE, NEW HYDE PARK, NY, 11042	Northwell Health	1979 MARCUS AVE STE E 124, Lake Success, NY, 11042
SAINT FRANCIS HEALTH SYSTEM	6161 S YALE AVE, TULSA, OK, 74136	Saint Francis Health System	6161 SOUTH YALE AVENUE, Tulsa, OK, 74136
THE UNIVERSITY OF KANSAS HEALTH SYSTEM	4000 CAMBRIDGE ST, KANSAS CITY, KS, 66160	University of Kansas Health System	4000 CAMBRIDGE STREET, Kansas City, KS, 66160
WAKEMED HEALTH AND HOSPITALS	3000 NEW BERN AVE, RALEIGH, NC, 27610	WakeMed Health & Hospitals	3000 NEW BERN AVENUE, Raleigh, NC, 27610
RENOWN HEALTH	50 W LIBERTY ST, RENO, NV, 89501	Renown Health	50 WEST LIBERTY STREET, Reno, NV, 89501
WEST TENNESSEE HEALTHCARE	620 SKYLINE DR, JACKSON, TN, 38301	West Tennessee Healthcare	620 SKYLINE DRIVE, Jackson, TN, 38301
ATLANTIC HEALTH SYSTEM	475 SOUTH ST, MORRISTOWN, NJ, 7960	Atlantic Health System	475 SOUTH STREET, Morristown, NJ, 7960
BAYSTATE HEALTH	280 CHESTNUT ST, SPRINGFIELD, MA, 1199	Baystate Health, Inc.	280 CHESTNUT STREET, Springfield, MA, 1199

OneKey health system name	OneKey health system address	AHA health system name	AHA health system address
BRYAN HEALTH	1600 S 48TH ST, LINCOLN, NE, 68506	Bryan Health	1600 SOUTH 48TH
			STREET, Lincoln, NE, 68506
CARILION CLINIC	1906 BELLEVIEW	Carilion Clinic	1906 BELLEVIEW
	AVE SE, ROANOKE, VA, 24014		AVENUE SE, Roanoke, VA, 24014
NORTHERN LIGHT HEALTH	43 WHITING HILL RD, BREWER, ME, 4412	Northern Light Health	43 WHITING HILL
			ROAD, Brewer, ME, 4412
EMORY HEALTHCARE INC	1440 CLIFTON RD NE, ATLANTA, GA,	Emory Healthcare	1440 CLIFTON
	30322		ROAD NE, Atlanta, GA, 30322
UOFL HEALTH	200 ABRAHAM	UofL Health	530 SOUTH
	FLEXNER WAY, LOUISVILLE, KY, 40202		JACKSON STREET, Louisville, KY, 40202
LEGACY HEALTH	1919 NW LOVEJOY	Legacy Health	1919 NW LOVEJOY
	ST, PORTLAND, OR, 97209		STREET, Portland, OR, 97209
MOUNT SINAI HEALTH SYSTEM	1 GUSTAVE L LEVY	Mount Sinai Health System	ONE GUSTAVE L.
	PL, NEW YORK, NY, 10029		LEVY PLACE, New York, NY, 10029
NORTH MEMORIAL HEALTH	3300 OAKDALE AVE	North Memorial Health Care	3300 OAKDALE
	N, ROBBINSDALE, MN, 55422		AVENUE NORTH, Robbinsdale, MN, 55422
RWJBARNABAS HEALTH	95 OLD SHORT HILLS	RWJBarnabas Health	95 OLD SHORT
	RD, WEST ORANGE, NJ, 7052		HILLS ROAD, West Orange, NJ, 7052
SENTARA HEALTHCARE	6015 POPLAR HALL	Sentara Healthcare	6015 POPLAR HALL
	DR, NORFOLK, VA, 23502		DRIVE, Norfolk, VA, 23502
SPARTANBURG	101 E WOOD ST, SPARTANBURG, SC,	Spartanburg Regional	101 EAST WOOD
REGIONAL HEALTHCARE SYSTEM	29303	Healthcare System	STREET, Spartanburg, SC, 29303
INC			
SAINT LUKES HEALTH SYSTEM	901 E 104TH ST, KANSAS CITY, MO,	Saint Luke's Health System	901 EAST 104TH
	64131		STREET, MAILSTOP
			900N, Kansas City, MO, 64131
TOWER HEALTH	420 S 5TH AVE, WEST READING, PA,	Tower Health	SIXTH AVENUE
	19611		AND SPRUCE
			STREET, West Reading, PA, 19611
UPMC	600 GRANT ST, PITTSBURGH, PA, 15219	UPMC	600 GRANT
			STREET, US STEEL
			TOWER, Pittsburgh, PA, 15219
VIRTUA HEALTH	303 LIPPINCOTT DR, MARLTON, NJ, 8053	Virtua Health	303 LIPPINCOTT
ADVENTION LIE ALTER	4 4 5 4 5 4 5 4 5 4 5 4 5 4 5 4 5 4 5 4		DRIVE, 4TH FLOOR, Marlton, NJ, 8053
ADVENTIST HEALTH	1 ADVENTIST	Adventist Health	ONE ADVENTIST
BIGUEST TURKE	HEALTH WAY, ROSEVILLE, CA, 95661	51011 1110	HEALTH WAY, Roseville, CA, 95661
BJC HEALTHCARE	4901 FOREST PARK	BJC HealthCare	4901 FOREST
0.000	AVE, SAINT LOUIS, MO, 63108		PARK AVENUE, Saint Louis, MO, 63108
CAPE FEAR VALLEY HEALTH	1638 OWEN DR, FAYETTEVILLE, NC,	Cape Fear Valley Health	1638 OWEN DRIVE, Fayetteville, NC, 28304
SYSTEM	28304	System	45 MILLARD
CARE NEW ENGLAND HEALTH	45 WILLARD AVE, PROVIDENCE, RI, 2905	Care New England Health	45 WILLARD
SYSTEM INC	4000 NI DEADL OF DALLAGE TV. 75004	System	AVENUE, Providence, RI, 2905
STEWARD HEALTH CARE SYSTEM	1900 N PEARL ST, DALLAS, TX, 75201	Steward Health Care System,	1900 NORTH
LLC	4 DADIC DLZ NIACHWILLE TNI 07000	LLC	PEARL STREET, Dallas, TX, 75201
HCA HEALTHCARE INC	1 PARK PLZ, NASHVILLE, TN, 37203	HCA Healthcare	ONE PARK PLAZA, Nashville, TN, 37203
COMMUNITY HEALTH NETWORK	7330 SHADELAND	Community Health Network	7330 SHADELAND
INC	STA, INDIANAPOLIS, IN, 46256	Francisco Mindon of	STATION, Indianapolis, IN, 46256
FRANCISCAN MISSIONARIES OF	4200 ESSEN LN, BATON ROUGE, LA,	Franciscan Missionaries of	4200 ESSEN LANE, Baton Rouge, LA, 70809
OUR LADY HEALTH SYSTEM INC	70809	Our Lady Health System, Inc.	

OneKey health system name	OneKey health system address	AHA health system name	AHA health system address
GENESIS HEALTH SYSTEM	1227 E RUSHOLME	Genesis Health System	1227 EAST
	ST, DAVENPORT, IA, 52803		RUSHOLME
LIENDDICK LIENT THEYETEM	1000 DINE ST. ADII ENE. TV. 70601	Llandrick Llasth Cyatam	STREET, Davenport, IA, 52803 1900 PINE STREET, Abilene, TX, 79601
HENDRICK HEALTH SYSTEM LIFEPOINT HEALTH	1900 PINE ST, ABILENE, TX, 79601 330 SEVEN SPRINGS	Hendrick Health System LifePoint Health	330 SEVEN
LIFEPOINT HEALTH	WAY, BRENTWOOD, TN, 37027	LifePoint Health	SPRINGS WAY, Brentwood, TN, 37027
MEMORIAL HERMANN	929 GESSNER RD, HOUSTON, TX, 77024	Memorial Hermann Health	929 GESSNER, Houston, TX, 77024
HEALTHCARE SYSTEM	929 GESSNER RD, 1100310N, 1X, 11024	System	929 GESSIVEIX, Flousion, TX, 77024
CONE HEALTH	1200 N ELM ST, GREENSBORO, NC,	Cone Health	1200 NORTH ELM
OONETIEAETT	27401	Concrication	STREET, Greensboro, NC, 27401
NOVANT HEALTH INC	2085 FRONTIS	Novant Health	2085 FRONTIS
	PLAZA BLVD, WINSTON SALEM, NC,		PLAZA
	27103		BOULEVARD, Winston Salem, NC, 27103
ORLANDO HEALTH	1414 KUHL AVE, ORLANDO, FL, 32806	Orlando Health	1414 KUHL
			AVENUE, Orlando, FL, 32806
RIVERSIDE HEALTH SYSTEM	701 TOWN CENTER	Riverside Health System	701 TOWN CENTER
	DR, NEWPORT NEWS, VA, 23606		DRIVE, Newport News, VA, 23606
SHARP HEALTHCARE	8695 SPECTRUM	Sharp HealthCare	8695 SPECTRUM
	CENTER BLVD, SAN DIEGO, CA, 92123		CENTER
			BOULEVARD, San Diego, CA, 92123
SPARROW HEALTH SYSTEM	1200 E MICHIGAN	Sparrow Health System	1215 EAST
	AVE, LANSING, MI, 48912		MICHIGAN AVENUE, Lansing, MI, 48912
TEXAS HEALTH RESOURCES	612 E LAMAR BLVD, ARLINGTON, TX,	Texas Health Resources	612 EAST LAMAR
	76011		BOULEVARD, Arlington, TX, 76011
UNIVERSITY OF MISSOURI HEALTH	1 HOSPITAL DR, COLUMBIA, MO, 65212	University of Missouri Health	ONE HOSPITAL
CARE	4404 MEDIOAL	Care	DRIVE, DC 031, Columbia, MO, 65212
VANDERBILT HEALTH	1161 MEDICAL CENTER DR, NASHVILLE, TN, 37232	Vanderbilt Health	1211 22ND AVENUE
BAPTIST HEALTH SOUTH FLORIDA	6855 RED RD, CORAL GABLES, FL, 33146	Baptist Health South Florida	SOUTH, Nashville, TN, 37232 6855 RED ROAD, Coral Gables, FL, 33143
BAPTIST MEMORIAL HEALTH CARE	350 N HUMPHREYS	Baptist Memorial Health Care	350 NORTH
CORPORATION	BLVD, MEMPHIS, TN, 38120	Corporation	HUMPHREYS
CON ONATION	BEVD, WEWI 1113, 114, 30120	Corporation	BOULEVARD, Memphis, TN, 38120
BRONSON HEALTHCARE GROUP	601 JOHN ST, KALAMAZOO, MI, 49007	Bronson Healthcare Group	301 JOHN STREET, Kalamazoo, MI, 49007
INC		Bronoon realmoure Group	oo i oo iii o iii caa ii aaaa aa
ATRIUM HEALTH	1000 BLYTHE BLVD, CHARLOTTE, NC,	Atrium Health, Inc.	1000 BLYTHE BLVD, Charlotte, NC, 28203
	28203	,	, , , , , , , , , , , , , , , , , , , ,
CEDARS SINAI HEALTH SYSTEM	8700 BEVERLY BLVD, WEST	Cedars-Sinai Health System	8700 BEVERLY
	HOLLYWOOD, CA, 90048	·	BOULEVARD, West Hollywood, CA, 90048
CHILDRENS HEALTH	1935 MEDICAL	Children's Health	1935 MEDICAL
	DISTRICT DR, DALLAS, TX, 75235		DISTRICT DRIVE, Dallas, TX, 75235
HARTFORD HEALTHCARE	1 STATE ST, HARTFORD, CT, 6103	Hartford HealthCare	ONE STATE
			STREET, 19TH
			FLOOR, Hartford, CT, 6103
COVENANT HEALTH	100 FORT SANDERS	Covenant Health	100 FORT
	WEST BLVD, KNOXVILLE, TN, 37922		SANDERS WEST
DUIZE LINIX/EDOITY/ LIEAL TU	OOOA EDIMINI DD. DUDUANA NO. 07707	Dodge Halicens St. 11 19	BOULEVARD, Knoxville, TN, 37922
DUKE UNIVERSITY HEALTH	2301 ERWIN RD, DURHAM, NC, 27705	Duke University Health	201 TRENT DRIVE, Durham, NC, 27710
SYSTEM		System	

OneKey health system name	OneKey health system address	AHA health system name	AHA health system address
LOS ANGELES COUNTY	313 N FIGUEROA ST, LOS ANGELES, CA,	Los Angeles	313 NORTH
DEPARTMENT OF HEALTH	90012	County-Department of Health	FIGUEROA
SERVICES		Services	STREET, ROOM 912, Los Angeles, CA, 90012
VCU HEALTH SYSTEM	1250 E MARSHALL	VCU Health System	1200 EAST
VOOTIE/AETITOTOTEM	ST, RICHMOND, VA, 23298	Voo Hoakin Oyotom	MARSHALL
	01, 1110111110110, VA, 20230		STREET, Richmond, VA, 23298
MEDSTAR HEALTH	10980	MedStar Health	10980
WEDSTAR REALTH	GRANTCHESTER	MedStar Health	GRANTCHESTER
MEMORIAL LIEAL THOARE OVOTEM	WAY, COLUMBIA, MD, 21044	14 : 111 111 0 : 1	WAY, Columbia, MD, 21044
MEMORIAL HEALTHCARE SYSTEM	3501 JOHNSON ST, HOLLYWOOD, FL,	Memorial Healthcare System	3501 JOHNSON
	33021		STREET, Hollywood, FL, 33021
NORTH MISSISSIPPI HEALTH	830 S GLOSTER ST, TUPELO, MS, 38801	North Mississippi Health	830 SOUTH
SERVICES		Services, Inc.	GLOSTER STREET, Tupelo, MS, 38801
OHIOHEALTH	3430 OHIO HEALTH	OhioHealth	3430 OHIO HEALTH
	PKWY, COLUMBUS, OH, 43202		PARKWAY, Columbus, OH, 43202
MASS GENERAL BRIGHAM	800 BOYLSTON ST, BOSTON, MA, 2199	Mass General Brigham	800 BOYLSTON
		Ů	STREET, Boston, MA, 2199
PRESBYTERIAN HEALTHCARE	9521 SAN MATEO	Presbyterian Healthcare	9521 SAN MATEO
SERVICES	BLVD NE, ALBUQUERQUE, NM, 87113	Services	BLVD. NE, Albuquerque, NM, 87113
SCRIPPS HEALTH	4275 CAMPUS POINT	Scripps Health	4275 CAMPUS
SCRIFFS HEALTH	CT, SAN DIEGO, CA, 92121	Scripps Health	POINT COURT
	C1, SAN DIEGO, CA, 92121		CP112, San Diego, CA, 92121
CAINT LUICE LINE (EDOIT) (LIEALTH	004 00TDUM 0T DETUU SUSM DA 40045	0, 1, 1, 1, 1, 1, 1, 1, 1, 1, 1, 1, 1, 1,	
SAINT LUKES UNIVERSITY HEALTH	801 OSTRUM ST, BETHLEHEM, PA, 18015	St. Luke's University Health	801 OSTRUM
NETWORK		Network	STREET, Bethlehem, PA, 18015
UNIVERSITY OF MARYLAND	250 W PRATT ST, BALTIMORE, MD, 21201	University of Maryland Medical	250 WEST PRATT
MEDICAL SYSTEM		System	STREET, 24TH
			FLOOR, Baltimore, MD, 21201
UW HEALTH	600 HIGHLAND AVE, MADISON, WI, 53792	UW Health	600 HIGHLAND
			AVENUE, Madison, WI, 53792
KINDRED HEALTHCARE INC	680 S 4TH ST, LOUISVILLE, KY, 40202	Kindred Healthcare	680 SOUTH
			FOURTH STREET, Louisville, KY, 40202
NUVANCE HEALTH	24 HOSPITAL AVE, DANBURY, CT, 6810	Nuvance Health	24 HOSPITAL
			AVENUE, Danbury, CT, 6810
UC HEALTH	3200 BURNET AVE, CINCINNATI, OH,	UC Health	3200 BURNET
OOTIEAETTI	45229	00 Health	AVENUE, Cincinnati, OH, 45229
HEALTH FIRST INC	6450 US HIGHWAY 1, ROCKLEDGE, FL,	Health First, Inc.	6450 US HIGHWAY
HEALTH FIRST INC	32955	nealth First, Inc.	1, Rockledge, FL, 32955
INFIRMARY HEALTH SYSTEM INC	5 MOBILE	Indiana am i I la altha Criatana	5 MOBILE
INFIRMARY HEALTH SYSTEM INC		Infirmary Health System	
	INFIRMARY CIR, MOBILE, AL, 36607		INFIRMARY CIRCLE, Mobile, AL, 36607
INOVA HEALTH SYSTEM	8110 GATEHOUSE	Inova Health System	8110 GATEHOUSE
	RD, FALLS CHURCH, VA, 22042		ROAD, Falls Church, VA, 22042
UNITYPOINT HEALTH	1776 WEST LAKES	UnityPoint Health	1776 WEST LAKES
	PKWY, WEST DES MOINES, IA, 50266		PARKWAY, West Des Moines, IA, 50266
LIFEBRIDGE HEALTH INC	2401 W BELVEDERE	LifeBridge Health	2401 WEST
	AVE, BALTIMORE, MD, 21215		BELVEDERE
	, , , , , ,		AVENUE, Baltimore, MD, 21215
LIFESPAN	167 POINT ST, PROVIDENCE, RI, 2903	Lifespan Corporation	167 POINT STREET, Providence, RI, 2903
MAINEHEALTH	110 FREE ST, PORTLAND, ME, 4101	MaineHealth	110 FREE STREET, Portland, ME, 4101
MEMORIAL HEALTH SYSTEM	701 N 1ST ST, SPRINGFIELD, IL, 62781	Memorial Health System	701 NORTH FIRST
MEMORIAL HEALTH STSTEM	101 N 131 31, 3FRINGFIELD, IL, 02/81	wemonai nealth System	
			STREET, Springfield, IL, 62781

OneKey health system name	OneKey health system address	AHA health system name	AHA health system address
METHODIST LE BONHEUR	1211 UNION AVE, MEMPHIS, TN, 38104	Methodist Le Bonheur	1211 UNION
HEALTHCARE		Healthcare	AVENUE, Memphis, TN, 38104
PROVIDENCE	1801 LIND AVE SW, RENTON, WA, 98057	Providence	1801 LIND AVENUE
			SOUTHWEST, 9016, Renton, WA, 98057
HONORHEALTH	8125 N HAYDEN RD, SCOTTSDALE, AZ,	HonorHealth	8125 NORTH
	85258		HAYDEN ROAD, Scottsdale, AZ, 85258
SHRINERS HOSPITALS FOR	2900 N ROCKY	Shriners Hospitals for Children	2900 NORTH
CHILDREN	POINT DR, TAMPA, FL, 33607		ROCKY POINT
OTHER TEN	1 3111 311, 17 1111 71, 1 2, 33337		DRIVE, Tampa, FL, 33607
UNIVERSITY OF	601 ELMWOOD AVE, ROCHESTER, NY,	University of Rochester	601 ELMWOOD AVE
ROCHESTER MEDICAL CENTER	14642	Medical Center	BOX 623, Rochester, NY, 14642
UAB HEALTH SYSTEM	500 22ND ST S, BIRMINGHAM, AL, 35233	UAB Health System	500 22ND STREET
OAD HEALTH STSTEM	300 22ND 31 3, BINWINGHAW, AL, 33233	OAD Health System	SOUTH, Birmingham, AL, 35233
UNITED HEALTH SERVICES INC	10 42 MITCHELL AVE, BINGHAMTON, NY,	United Health Services	10-42 MITCHELL
UNITED REALTH SERVICES INC	13903	United Health Services	
UMASS MEMORIAL HEALTH CARE	365 PLANTATION ST, WORCESTER, MA,	UMass Memorial Health Care,	AVENUE, Binghamton, NY, 13903 1 BIOTECH PARK, Worcester, MA, 1605
UMASS MEMORIAL HEALTH CARE		1	1 BIOTECH PARK, Worcester, MA, 1605
NAME OF THE PARTY.	1605	Inc.	400 MOODO DOAD AV III III ANY 40505
WMC HEALTH	100 WOODS RD, VALHALLA, NY, 10595	WMCHealth	100 WOODS ROAD, Valhalla, NY, 10595
ALLEGHENY HEALTH NETWORK	120 5TH AVE, PITTSBURGH, PA, 15222	Allegheny Health Network	120 5TH AVENUE, FAPHM-294E, Pittsburgh, PA, 15222
APPALACHIAN REGIONAL	2260 EXECUTIVE DR, LEXINGTON, KY,	Appalachian Regional	2260 EXECUTIVE
HEALTHCARE INC	40505	Healthcare, Inc.	DRIVE, Lexington, KY, 40505
AULTMAN HEALTH FOUNDATION	2600 6TH ST SW, CANTON, OH, 44710	Aultman Health Foundation	2600 SIXTH
AGETWANTIEAETTT GONDATION	2000 0111 31 3W, CANTON, OT1, 447 10	Aditifiant fleatiff odfidation	STREET SW, Canton, OH, 44710
AVERA HEALTH	3900 W AVERA DR, SIOUX FALLS, SD,	Avera Health	3900 WEST AVERA
AVEIVATIEAETTI	57108	Avera i leatin	DRIVE, Sioux Falls, SD, 57108
CHRISTUS HEALTH	919 HIDDEN RDG, IRVING, TX, 75038	CHRISTUS Health	919 HIDDEN RIDGE
CHRISTOSTIEALTT	919 HIDDEN KDG, IKVING, 1A, 73030	CHRISTOS Health	DRIVE, Irving, TX, 75038
CHRISTIANACARE	501 W 14TH ST, WILMINGTON, DE, 19801	ChristianaCare	501 WEST 14TH
CHRISTIANACARE	501 W 141H 51, WILMINGTON, DE, 19601	ChristianaCare	STREET, Wilmington, DE, 19801
INIDIANA LININ/EDOLTY/LIEALTH	040 W 40TH OT INDIANIADOLIO IN 40000	Lo 45 - 1 - 1 Lo 5 - 1 - 1 - 14b	
INDIANA UNIVERSITY HEALTH	340 W 10TH ST, INDIANAPOLIS, IN, 46202	Indiana University Health	340 WEST 10TH
222/22/15/15/15/15/15/15/15	4050 11/ 501 1/ 07 01 110 1 00 11 000 10		STREET, Indianapolis, IN, 46202
COOK COUNTY HEALTH AND	1950 W POLK ST, CHICAGO, IL, 60612	Cook County Health and	1900 WEST POLK
HOSPITAL SYSTEM		Hospitals System	STREET, Chicago, IL, 60612
COXHEALTH	1423 N JEFFERSON	CoxHealth	1423 NORTH
	AVE, SPRINGFIELD, MO, 65802		JEFFERSON
			AVENUE, Springfield, MO, 65802
DCH HEALTH SYSTEM	809 UNIVERSITY	DCH Health System	809 UNIVERSITY
	BLVD E, TUSCALOOSA, AL, 35401		BOULEVARD EAST, Tuscaloosa, AL, 35401
HACKENSACK MERIDIAN HEALTH	343 THORNALL ST, EDISON, NJ, 8837	Hackensack Meridian Health	343 THORNALL
			STREET, 8TH
			FLOOR, Edison, NJ, 8837
INTERMOUNTAIN HEALTHCARE	36 S STATE ST, SALT LAKE CITY, UT,	Intermountain Healthcare, Inc.	36 SOUTH STATE
	84111		STREET, 22ND
			FLOOR, Salt Lake City, UT, 84111
MERCY	14528 SOUTH	Mercy	14528 SOUTH
- ·	OUTER 40 RD, CHESTERFIELD, MO,	,	OUTER 40, Chesterfield, MO, 63017
	63017		11.2
BALLAD HEALTH	303 MED TECH	Ballad Health	303 MED TECH
	PKWY, JOHNSON CITY, TN, 37604	Danas i Ioditii	PARKWAY, Johnson City, TN, 37604

OneKey health system name	OneKey health system address	AHA health system name	AHA health system address
NORTON HEALTHCARE INC	4967 US HIGHWAY	Norton Healthcare	4967 US HIGHWAY
	42, LOUISVILLE, KY, 40222		42, Louisville, KY, 40222
PEACEHEALTH	1115 SE 164TH AVE, VANCOUVER, WA,	PeaceHealth	1115 SE 164TH
	98683		AVENUE, Vancouver, WA, 98683
PHOEBE PUTNEY HEALTH	417 W 3RD AVE, ALBANY, GA, 31701	Phoebe Putney Health System	417 WEST THIRD
SYSTEMS			AVENUE, Albany, GA, 31701
PREMIER HEALTH	110 N MAIN ST, DAYTON, OH, 45402	Premier Health	110 NORTH MAIN
			STREET SUITE 390, Dayton, OH, 45402
FRANCISCAN HEALTH INC	1515 W DRAGOON	Franciscan Health	1515 DRAGOON
	TRL, MISHAWAKA, IN, 46544		TRAIL, Mishawaka, IN, 46544
SAINT ELIZABETH HEALTHCARE	1 MEDICAL VILLAGE	St. Elizabeth Healthcare	1 MEDICAL
	DR, EDGEWOOD, KY, 41017		VILLAGE DRIVE, Edgewood, KY, 41017
SUTTER HEALTH	2200 RIVER PLAZA	Sutter Health	2200 RIVER PLAZA
	DR, SACRAMENTO, CA, 95833		DRIVE, Sacramento, CA, 95833
THE QUEENS HEALTH SYSTEMS	1301 PUNCHBOWL	Queen's Health Systems	1301 PUNCHBOWL
	ST, HONOLULU, HI, 96813		STREET, Honolulu, HI, 96813
THE UNIVERSITY OF CHICAGO	5841 S MARYLAND	University of Chicago	5841 SOUTH
MEDICINE	AVE, CHICAGO, IL, 60637	Medicine	MARYLAND
			AVENUE, Chicago, IL, 60637
UNIVERSAL HEALTH SERVICES	367 S GULPH RD, NORRISTOWN, PA,	Universal Health Services, Inc.	367 SOUTH GULPH
INC	19406		ROAD, King of Prussia, PA, 19406
UW MEDICINE	1959 NE PACIFIC ST, SEATTLE, WA,	UW Medicine	1959 NE PACIFIC
	98195		STREET, Seattle, WA, 98195
WILLIS KNIGHTON HEALTH	2600 GREENWOOD	Willis-Knighton Health System	2600 GREENWOOD
SYSTEM	RD, SHREVEPORT, LA, 71103		ROAD, Shreveport, LA, 71103
WELLSTAR HEALTH SYSTEM INC	793 SAWYER RD, MARIETTA, GA, 30062	WellStar Health System	793 SAWYER ROAD, Marietta, GA, 30062
MULTICARE HEALTH SYSTEM	315 MARTIN LUTHER	MultiCare Health System	820 A STREET, Tacoma, WA, 98402
	KING JR WAY, TACOMA, WA, 98405		
BERKSHIRE HEALTH SYSTEMS INC	725 NORTH ST, PITTSFIELD, MA, 1201	Berkshire Health Systems,	725 NORTH
		Inc.	STREET, Pittsfield, MA, 1201
STANFORD HEALTH CARE	300 PASTEUR DR, STANFORD, CA, 94305	Stanford Health Care	300 PASTEUR
			DRIVE, Palo Alto, CA, 94304
WEST VIRGINIA UNIVERSITY	1 MEDICAL CENTER	West Virginia University	ONE MEDICAL
HEALTH	DR, MORGANTOWN, WV, 26506	Health System	CENTER, Morgantown, WV, 26506
SYSTEM INC			
ADENA HEALTH SYSTEM	272 HOSPITAL RD, CHILLICOTHE, OH,	Adena Health System	272 HOSPITAL
	45601		ROAD, Chillicothe, OH, 45601
SALINA REGIONAL HEALTH	400 S SANTA FE AVE, SALINA, KS, 67401	Salina Regional Health Center	400 SOUTH SANTA
CENTER INC			FE AVENUE, Salina, KS, 67401
MARY WASHINGTON HEALTHCARE	2300 FALL HILL AVE, FREDERICKSBURG,	Mary Washington Healthcare	1001 SAM PERRY
	VA, 22401		BOULEVARD, Fredericksburg, VA, 22401
HAWAII HEALTH SYSTEMS	3675 KILAUEA AVE, HONOLULU, HI,	Hawaii Health Systems	3675 KILAUEA
CORPORATION	96816	Corporation	AVENUE, Honolulu, HI, 96816
ESSENTIA HEALTH	502 E 2ND ST, DULUTH, MN, 55805	Essentia Health	502 EAST SECOND
			STREET, Duluth, MN, 55805
GEISINGER	100 N ACADEMY AVE, DANVILLE, PA,	Geisinger	100 NORTH
	17822		ACADEMY AVENUE, Danville, PA, 17822
WELLSPAN HEALTH	45 MONUMENT RD, YORK, PA, 17403	WellSpan Health	45 MONUMENT
			ROAD, York, PA, 17403

OneKey health system name	OneKey health system address	AHA health system name	AHA health system address
ASANTE HEALTH SYSTEM	2650 SISKIYOU BLVD, MEDFORD, OR,	Asante Health System	2650 SISKIYOU
	97504	-	BOULEVARD, Medford, OR, 97504
MED CENTER HEALTH	800 PARK ST, BOWLING GREEN, KY,	Med Center Health	800 PARK STREET, Bowling Green, KY,
	42101		42101
GREAT PLAINS HEALTH ALLIANCE	250 N ROCK RD, WICHITA, KS, 67206	Great Plains Health Alliance,	250 NORTH ROCK
INC		Inc.	ROAD, Wichita, KS, 67206
FREEMAN HEALTH SYSTEM	1102 W 32ND ST, JOPLIN, MO, 64804	Freeman Health System	1102 WEST 32ND
			STREET, Joplin, MO, 64804
TRINITY HEALTH	20555 VICTOR PKWY, LIVONIA, MI, 48152	Trinity Health	20555 VICTOR
			PARKWAY, Livonia, MI, 48152
BAPTIST HEALTH	800 PRUDENTIAL DR, JACKSONVILLE,	Baptist Health	841 PRUDENTIAL
	FL, 32207		DRIVE, Jacksonville, FL, 32207
METHODIST HEALTH SYSTEM	1441 N BECKLEY	Methodist Health System	1441 NORTH
	AVE, DALLAS, TX, 75203		BECKLEY AVENUE, Dallas, TX, 75203
HAWAII PACIFIC HEALTH	55 MERCHANT ST, HONOLULU, HI, 96813	Hawaii Pacific Health	55 MERCHANT
			STREET, Honolulu, HI, 96813
LUMINIS HEALTH	2001 MEDICAL PKWY, ANNAPOLIS, MD,	Luminis Health	2001 MEDICAL
	21401		PARKWAY, Annapolis, MD, 21401
ARCHBOLD MEDICAL CENTER	910 S BROAD ST, THOMASVILLE, GA,	Archbold Medical Center	910 SOUTH BROAD
	31792		STREET, Thomasville, GA, 31792
THEDACARE INC	122 E COLLEGE AVE, APPLETON, WI,	ThedaCare, Inc.	122 EAST
	54911		COLLEGE AVENUE, Appleton, WI, 54911
JOHN MUIR HEALTH	1400 TREAT BLVD, WALNUT CREEK, CA,	John Muir Health	1400 TREAT
	94597		BOULEVARD, Walnut Creek, CA, 94597
SOUTHERN ILLINOIS HEALTHCARE	1239 E MAIN ST, CARBONDALE, IL, 62901	Southern Illinois Healthcare	1239 EAST MAIN
			STREET, Carbondale, IL, 62901
MOSAIC LIFE CARE	5325 FARAON ST, SAINT JOSEPH, MO,	Mosaic Life Care	5325 FARAON
	64506		STREET, Saint Joseph, MO, 64506
HERITAGE VALLEY HEALTH	1000 DUTCH RIDGE	Heritage Valley Health System	1000 DUTCH RIDGE
SYSTEM	RD, BEAVER, PA, 15009	Driver Healthean Ormitee	ROAD, Beaver, PA, 15009
PRIME HEALTHCARE SERVICES	3480 E GUASTI RD, ONTARIO, CA, 91761	Prime Healthcare Services	3300 EAST GUASTI
INC	4 OUTUBLE 00 04)/DE D4 40040	0 11 : 01: :	ROAD, Ontario, CA, 91761
THE GUTHRIE CLINIC	1 GUTHRIE SQ, SAYRE, PA, 18840	Guthrie Clinic	ONE GUTHRIE
MONLUEALTH CYCTEM	1200 J D ANDERSON	Mars I I salth Cushama	SQUARE, Sayre, PA, 18840
MON HEALTH SYSTEM		Mon Health System	1200 J. D.
SISTERS OF CHARITY HEALTH	DR, MORGANTOWN, WV, 26505 2475 E 22ND ST, CLEVELAND, OH, 44115	Sisters of Charity Health	ANDERSON DRIVE, Morgantown, WV, 26505 2475 EAST 22ND
SYSTEM	2475 E 22ND ST, CLEVELAND, OH, 44115		STREET, Cleveland, OH, 44115
DAVIS HEALTH SYSTEM	812 GORMAN AVE, ELKINS, WV, 26241	System Davis Health System	812 GORMAN
DAVIS REALIN SYSTEM	612 GORINAN AVE, ELKINS, WV, 20241	Davis Health System	AVENUE, Elkins, WV, 26241
CENTRA HEALTH	1920 ATHERHOLT RD, LYNCHBURG, VA,	Centra Health, Inc.	1901 TATE
OLIVITYA HEALITI	24501	Ochida Healdi, IIIO.	SPRINGS ROAD, Lynchburg, VA, 24501
FIRSTHEALTH OF THE CAROLINAS	155 MEMORIAL DR, PINEHURST, NC,	FirstHealth of the Carolinas	155 MEMORIAL
I INSTITUTE OF THE OAROLINAS	28374	1 113th Ioditi of the Odiolillas	DRIVE, Pinehurst, NC, 28374
TRINITY HEALTH	1 BURDICK EXPY W, MINOT, ND, 58701	Trinity Health	ONE BURDICK
I I I I I I I I I I I I I I I I I I I	I DONDION EXT. I VV, WIIINO I, IND, 3070 I	Thinty Hoalti	EXPRESSWAY
			WEST, Minot, ND, 58701
INSPIRA HEALTH NETWORK	165 BRIDGETON	Inspira Health Network	165 BRIDGETON
	PIKE, MULLICA HILL, NJ, 8062		PIKE, Mullica Hill, NJ, 8062
	, 111022107111122, 140, 0002	Ĭ	, mamoa i m, 110, 0002

OneKey health system name	OneKey health system address	AHA health system name	AHA health system address
BANNER HEALTH	2901 N CENTRAL	Banner Health	2901 NORTH
	AVE, PHOENIX, AZ, 85012		CENTRAL AVENUE
			SUITE 160, Phoenix, AZ, 85012
ARDENT HEALTH SERVICES	1 BURTON HILLS	Ardent Health Services	1 BURTON HILLS
	BLVD, NASHVILLE, TN, 37215		BOULEVARD, Nashville, TN, 37215
NORTHEAST GEORGIA HEALTH	743 SPRING ST NE, GAINESVILLE, GA,	Northeast Georgia Health	743 SPRING
SYSTEM INC	30501	System	STREET NE, Gainesville, GA, 30501
MONUMENT HEALTH	353 FAIRMONT BLVD, RAPID CITY, SD,	Monument Health	353 FAIRMONT
	57701		BOULEVARD, Rapid City, SD, 57701
SELECT MEDICAL CORP	4714 GETTYSBURG	Select Medical Corporation	4714 GETTYSBURG
	RD, MECHANICSBURG, PA, 17055	·	ROAD, Mechanicsburg, PA, 17055
MARSHFIELD CLINIC HEALTH	1000 N OAK AVE, MARSHFIELD, WI,	Marshfield Clinic Health	1000 NORTH OAK
SYSTEM	54449	System	AVENUE, Marshfield, WI, 54449
AMG INTEGRATED HEALTHCARE	101 LA RUE FRANCE, LAFAYETTE, LA,	AMG Integrated Healthcare	101 LA RUE
MANAGEMENT	70508	Management	FRANCE, Lafayette, LA, 70508
CENTRAL MAINE HEALTHCARE	300 MAIN ST, LEWISTON, ME, 4240	Central Maine HealthCare	300 MAIN STREET, Lewiston, ME, 4240
CORP			, , , , , , , , , , , , , , , , , , , ,
SOUTHEAST GEORGIA HEALTH	2415 PARKWOOD DR, BRUNSWICK, GA,	Southeast Georgia Health	2415 PARKWOOD
SYSTEM	31520	System	DRIVE, Brunswick, GA, 31520
EPHRAIM MCDOWELL HEALTH	217 S 3RD ST, DANVILLE, KY, 40422	Ephraim McDowell Health	217 SOUTH THIRD
			STREET, Danville, KY, 40422
MCLEOD HEALTH	555 E CHEVES ST, FLORENCE, SC, 29506	McLeod Health	555 EAST CHEVES
MOLLOB FILMETT	000 2 0112 120 01, 1 201421102, 00, 20000	Wolfes a ricalar	STREET, Florence, SC, 29506
BUTLER HEALTH SYSTEM	1 HOSPITAL WAY, BUTLER, PA, 16001	Butler Health System	1 HOSPITAL WAY, Butler, PA, 16001
NORTH OAKS HEALTH SYSTEM	15790 PAUL VEGA	North Oaks Health System	15790 PAUL VEGA
NORTH OARO HEALTH GIGTEW	MD DR, HAMMOND, LA, 70403	North Caks rically dystem	MD DRIVE, Hammond, LA, 70403
TANNER HEALTH SYSTEM	705 DIXIE ST, CARROLLTON, GA, 30117	Tanner Health System	705 DIXIE STREET, Carrollton, GA, 30117
EXCELA HEALTH	532 W PITTSBURGH	Excela Health	532 WEST
EXOCEATICACTIT	ST, GREENSBURG, PA, 15601	Execta i icaliii	PITTSBURGH
	ST, GREENSBORG, LA, 19001		STREET, Greensburg, PA, 15601
GOOD SHEPHERD	850 S 5TH ST, ALLENTOWN, PA, 18103	Good Shepherd Rehabilitation	850 SOUTH FIFTH
REHABILITATION NETWORK	000 0 0111 01, ALLEINTOWN, 1 A, 10100	Network	STREET, Allentown, PA, 18103
PROHEALTH CARE	N17W24100	ProHealth Care, Inc.	N17 W24100
TROTLALITICARE	RIVERWOOD DR, WAUKESHA, WI, 53188	Troneatti Care, inc.	RIVERWOOD
	TRIVERWOOD DIX, WAORESHA, WI, 33 100		DRIVE, Waukesha, WI, 53188
AHMC HEALTHCARE INC	500 E MAIN ST, ALHAMBRA, CA, 91801	AHMC & Healthcare, Inc.	55 SOUTH
ATIMO TIEAETTIOAILE IIVO	300 E MAIN ST, ALTAMBINA, OA, 31001	Al INO & Ficaltricate, Inc.	RAYMOND AVENUE, Alhambra, CA, 91801
CORNERSTONE HEALTHCARE	2200 ROSS AVE, DALLAS, TX, 75201	Cornerstone Healthcare	2200 ROSS
GROUP	2200 NOSS AVE, DALLAS, 1X, 13201	Group	AVENUE, Dallas, TX, 75201
FAITH REGIONAL HEALTH	2700 W NORFOLK	Faith Regional Health	2700 WEST
SERVICES	AVE, NORFOLK, NE, 68701	Services	NORFOLK AVENUE, Norfolk, NE, 68701
SAMARITAN HEALTH SERVICES	3600 NW SAMARITAN	Samaritan Health Services	3600 NW
OAMANTAN HEALTH SERVICES	DR, CORVALLIS, OR, 97330	Jamantan ricatin Services	SAMARITAN DRIVE, Corvallis, OR, 97330
ERNEST HEALTH INC	7770 JEFFERSON ST	Ernest Health, Inc.	7770 JEFFERSON
ENNEST HEALTH INC		Emest realth, mc.	
DEACONESS HEALTH SYSTEM	NE, ALBUQUERQUE, NM, 87109 600 MARY ST, EVANSVILLE, IN, 47710	December Health System	STREET NE, Albuquerque, NM, 87109 600 MARY STREET, Evansville, IN, 47710
BON SECOURS MERCY HEALTH		Deaconess Health System	
	1701 MERCY	Bon Secours Mercy Health	1701 MERCY
INC	HEALTH PL, CINCINNATI, OH, 45237	Made I to a I to a Mi	HEALTH PLACE, Cincinnati, OH, 45237
MAIN LINE HEALTH	130 S BRYN MAWR	Main Line Health	130 SOUTH BRYN
	AVE, BRYN MAWR, PA, 19010		MAWR AVENUE, Bryn Mawr, PA, 19010

OneKey health system name	OneKey health system address	AHA health system name	AHA health system address
ARNOT HEALTH	600 ROE AVÉ, ELMIRA, NY, 14905	Arnot Health	600 ROE AVENUE, Elmira, NY, 14905
BEACON HEALTH SYSTEM	615 N MICHIGAN ST, SOUTH BEND, IN, 46601	Beacon Health System	615 NORTH MICHIGAN STREET, South Bend, IN, 46601
SOUTH GEORGIA MEDICAL CENTER	2501 N PATTERSON ST, VALDOSTA, GA, 31602	South Georgia Medical Center	2501 NORTH PATTERSON STREET, Valdosta, GA, 31602
LHC GROUP INC	901 HUGH WALLIS RD S, LAFAYETTE, LA, 70508	LHC Group	901 HUGH WALLIS ROAD SOUTH, Lafayette, LA, 70508
NOLAND HEALTH SERVICES INC	600 CORPORATE PKWY, BIRMINGHAM, AL, 35242	Noland Health Services, Inc.	600 CORPORATE PARKWAY, Birmingham, AL, 35242
MERCYONE	1449 NW 128TH ST, CLIVE, IA, 50325	MercyOne	1449 NW 128TH STRET, Clive, IA, 50325
APPALACHIAN REGIONAL HEALTHCARE SYSTEM	336 DEERFIELD RD, BOONE, NC, 28607	Appalachian Regional Healthcare System	336 DEERFIELD ROAD, Boone, NC, 28607
HEALTHGROUP OF ALABAMA	3304 WESTMILL DR SW, HUNTSVILLE, AL, 35805	Huntsville Hospital Health System	101 SIVLEY ROAD SW, Huntsville, AL, 35801
UNION GENERAL HOSPITAL INC	35 HOSPITAL RD, BLAIRSVILLE, GA, 30512	Union General Hospital, Inc.	35 HOSPITAL ROAD, Blairsville, GA, 30512
WHITE RIVER HEALTH SYSTEM INC	1710 HARRISON ST, BATESVILLE, AR, 72501	White River Health System	1710 HARRISON STREET, Batesville, AR, 72501
ALLEGIANCE HEALTH MANAGEMENT	504 TEXAS ST, SHREVEPORT, LA, 71101	Allegiance Health Management	504 TEXAS STREET, Shreveport, LA, 71101
ANMED HEALTH	800 N FANT ST, ANDERSON, SC, 29621	AnMed Health	800 NORTH FANT STREET, Anderson, SC, 29621
ASPIRUS INC	2200 WESTWOOD DR, WAUSAU, WI, 54401	Aspirus, Inc.	2200 WESTWOOD DRIVE, Wausau, WI, 54401
MEADVILLE MEDICAL CENTER	751 LIBERTY ST, MEADVILLE, PA, 16335	Meadville Medical Center	751 LIBERTY STREET, Meadville, PA, 16335
BENEFIS HEALTH SYSTEM	1101 26TH ST S, GREAT FALLS, MT, 59405	Benefis Health System	1101 26TH STREET SOUTH, Great Falls, MT, 59405
RIDGEVIEW MEDICAL CENTER	500 S MAPLE ST, WACONIA, MN, 55387	Ridgeview Medical Center	500 SOUTH MAPLE STREET, Waconia, MN, 55387
OWENSBORO HEALTH	1201 PLEASANT VALLEY RD, OWENSBORO, KY, 42303	Owensboro Health	1201 PLEASANT VALLEY ROAD, Owensboro, KY, 42303
MEMORIAL HEALTH SYSTEM	401 MATTHEW ST, MARIETTA, OH, 45750	Memorial Health System	401 MATTHEW STREET, Marietta, OH, 45750
SOUTHEAST HEALTH	1701 LACEY ST, CAPE GIRARDEAU, MO, 63701	SoutheastHEALTH	1701 LACEY STREET, Cape Girardeau, MO, 63701
COLLEGE HEALTH ENTERPRISES INC	11627 TELEGRAPH RD, SANTA FE SPRINGS, CA, 90670	College Health Enterprises	11627 TELEGRAPH ROAD, Santa Fe Springs, CA, 90670
DELTA HEALTH SYSTEM	1400 E UNION ST, GREENVILLE, MS, 38703	Delta Health System	1400 EAST UNION STREET, Greenville, MS, 38703
PHYSICIANS FOR HEALTHY HOSPITALS INC	1117 E DEVONSHIRE AVE, HEMET, CA, 92543	Physicians for Healthy Hospitals	1117 EAST DEVONSHIRE AVENUE, Hemet, CA, 92543
SAINT LAWRENCE HEALTH SYSTEM	50 LEROY ST, POTSDAM, NY, 13676	St. Lawrence Health System	50 LEROY STREET, Potsdam, NY, 13676
COMMUNITY MEMORIAL HEALTH SYSTEM	147 N BRENT ST, VENTURA, CA, 93003	Community Memorial Health System	147 NORTH BRENT STREET, Ventura, CA, 93003

OneKey health system name	OneKey health system address	AHA health system name	AHA health system address
COMMUNITY HOSPITAL CORP	7800 DALLAS PKWY, PLANO, TX, 75024	Community Hospital	7800 NORTH
		Corporation	DALLAS PARKWAY, Plano, TX, 75024
BAYLOR SCOTT AND WHITE	4005 CRUTCHER ST, DALLAS, TX, 75246	Baylor Scott & White Health	301 NORTH
HEALTH			WASHINGTON
			AVENUE, Dallas, TX, 75246
MISSISSIPPI COUNTY HOSPITAL	1520 N DIVISION ST, BLYTHEVILLE, AR,	Mississippi County Hospital	1520 NORTH
SYSTEM	72315	System	DIVISION STREET, Blytheville, AR, 72315
PALOMAR HEALTH	456 E GRAND AVE, ESCONDIDO, CA,	Palomar Health	456 EAST GRAND
	92025		AVENUE, Escondido, CA, 92025
PIPELINE HEALTH	898 N PACIFIC	Pipeline Health	898 NORTH
	COAST HWY, EL SEGUNDO, CA, 90245		PACIFIC COAST
			HIGHWAY SUITE
			700, El Segundo, CA, 90245
KPC HEALTHCARE INC	1301 N TUSTIN AVE, SANTA ANA, CA,	KPC Healthcare, Inc.	1301 NORTH
	92705		TUSTIN AVENUE, Santa Ana, CA, 92705
GARNET HEALTH	707 E MAIN ST, MIDDLETOWN, NY, 10940	Garnet Health	707 EAST MAIN
			STREET, Middletown, NY, 10940
CAREPOINT HEALTH	10 EXCHANGE PL, JERSEY CITY, NJ,	CarePoint Health	10 EXCHANGE
	7302		PLACE, 15TH
			FLOOR, Jersey City, NJ, 7302
HEYWOOD HEALTHCARE	242 GREEN ST, GARDNER, MA, 1440	Heywood Healthcare	242 GREEN
			STREET, Gardner, MA, 1440
BASSETT HEALTHCARE NETWORK	1 ATWELL RD, COOPERSTOWN, NY,	Bassett Healthcare Network	1 ATWELL ROAD, Cooperstown, NY, 13326
	13326		
SAINT CHARLES HEALTH SYSTEM	2500 NE NEFF RD, BEND, OR, 97701	St. Charles Health System,	2500 NE NEFF
		Inc.	ROAD, Bend, OR, 97701
UNIVERSITY OF COLORADO	12605 E 16TH AVE, AURORA, CO, 80045	UCHealth	2315 EAST
HEALTH			HARMONY ROAD, Fort Collins, CO, 80528
HEALTHPARTNERS INC	8170 33RD AVE S, MINNEAPOLIS, MN,	HealthPartners	8170 33RD AVENUE
	55425		SOUTH, Bloomington, MN, 55425
WASHINGTON HEALTH SYSTEM	155 WILSON AVE, WASHINGTON, PA,	Washington Health System	155 WILSON
	15301		AVENUE, Washington, PA, 15301
THOMAS HEALTH SYSTEM	4605 MACCORKLE	Thomas Health System, Inc.	4605 MACCORKLE
	AVE SW, CHARLESTON, WV, 25309		AVENUE SW, South Charleston, WV, 25309
QUORUM HEALTH CORP	1573 MALLORY LN, BRENTWOOD, TN,	Quorum Health	1573 MALLORY
	37027		LANE, Brentwood, TN, 37027
SISTERS OF MARY OF THE	1202 PAGE DR S, FARGO, ND, 58103	Sisters of Mary of the	1202 PAGE DRIVE
PRESENTATION HEALTH SYSTEM		Presentation Health System	SW, Fargo, ND, 58103
THE UNIVERSITY OF TEXAS	210 W 7TH ST, AUSTIN, TX, 78701	University of Texas System	601 COLORADO
SYSTEM			STREET, Austin, TX, 78701
COMMONSPIRIT HEALTH	444 W LAKE ST, CHICAGO, IL, 60606	CommonSpirit Health	444 WEST LAKE
			STREET SUITE
DETILIODAEL LAUSSYLVEN ST	OO LININ/EDOLEN/ DD. CAMPACITO CE AND	B # 1 11 1 12 22	2500, Chicago, IL, 60606
BETH ISRAEL LAHEY HEALTH	20 UNIVERSITY RD, CAMBRIDGE, MA,	Beth Israel Lahey Health	20 UNIVERSITY
THE CARRENTED HEALTH	2138		ROAD, Cambridge, MA, 2138
THE CARPENTER HEALTH	10615 JEFFERSON	Carpenter Health Network	10615 JEFFERSON
NETWORK	HWY, BATON ROUGE, LA, 70809		HIGHWAY, Baton Rouge, LA, 70809

Appendix C. Insurance Product Data and Methods

Introduction

This appendix describes the data and methods used to construct the variables indicating whether a health system offered any insurance product and insurance products by type.

System Offers an Insurance Product

We used the 2021 American Hospital Association (AHA) Annual Survey Database to construct measures of whether a system in the 2021 Compendium offered any insurance product or one of the following types of products: MA, Medicaid managed care, or Health Insurance Marketplace. For 176 hospitals that were missing 2021 AHA data but not missing 2020 AHA data, we used 2020 data. As described in Chapter II, AHA data are based on an annual survey of hospitals in the United States. The AHA Annual Survey Database provides facility-level data about organizational structure, services, staffing, expenses, system affiliations, and physician arrangements.

We used responses to several 2021 AHA survey questions: (1) whether the hospital or system owns or jointly owns a health plan; (2) whether the hospital or system has a significant partnership with an insurer or insurance company/health plan; and (3) whether the hospital or system owns a product, has a joint venture in a product, or offers a new product for each of several types of insurance products (MA, Medicaid managed care, Health Insurance Marketplace, other individual market, large group, small group, other). In cases in which a hospital was missing 2021 data, we used responses to the analogous 2020 AHA survey questions.

We constructed a system-level variable equal to one if at least one non-Federal general acute care hospital within the system reported owning an insurance product or offering an insurance product through a partnership or joint venture at the hospital level or system level. For example, a system could have been identified as offering an insurance product because one of its hospitals reported owning a plan, and another system could have been identified as offering an insurance product because one of its hospitals reported that its system offered an MA product through a joint venture. When we constructed system-level variables, we used data for a system's hospital in 2020 if that hospital had missing data in 2021. For example, if a system had two hospitals, and one hospital reported not offering an MA product in 2021 and 2020, and the other hospital had missing data in 2021 and reported offering an MA product in 2020, then we would have classified the system as offering an MA product. Out of 197 systems that we identified as offering an insurance product, there were only 3 cases in which the system was classified as such based on this particular scenario. The more common scenario in which we used 2020 data was that all hospitals in a system were missing data in 2021, but at least one hospital was not missing data in 2020.

The variable indicating whether a system offered any insurance product represents the broadest possible measure of activity as an insurer based on AHA data, and it produced three mutually exclusive groups:

• Systems that offered any insurance product; that is, at least one hospital in the system reported an insurance product at the hospital or system level or through a partnership or joint venture. These systems have a value of 1 for the any insurance product variable.

- Systems that had at least one hospital with nonmissing data on insurance products and zero hospitals that reported an insurance product at the hospital or system level or through a partnership or joint venture. These systems have a value of 0 for the any insurance product variable.
- Systems that had missing data on insurance products for all hospitals; either all of their hospitals that responded to the survey had missing data on insurance products, or their hospitals did not respond to the AHA survey. These systems have missing data for the any insurance product variable (details reported in the caveat on Missing Data below).

We constructed the variables for offering an MA, Medicaid managed care, or Health Insurance Marketplace product using an analogous approach.

Caveats and Limitations

Missing Data

Our analyses suggest that missing AHA data on insurance products was not a major issue for most systems on the list. Among the 635 systems on the list, 10 percent (62 systems) had no reported information on insurance products for any of the system's non-Federal general acute care hospitals in 2021 or 2020. We examined the percentage of non-Federal general acute care hospitals within a system that were missing insurance product data from the AHA:


- Among the 376 systems that we classified as not having an insurance product, 74 percent (279 systems) were not missing data for any non-Federal general acute care hospitals. Another 12 percent (45 systems) were missing data for at least one hospital but fewer than half of all hospitals in the system. The remaining 14 percent (52 systems) were missing data for more than half of all hospitals in the system. It is possible that some of the 97 systems that were missing data for at least one hospital actually offered an insurance product, even though the nonmissing AHA survey responses for their hospitals did not indicate that the system offered an insurance product.
- Among the 197 systems that we classified as offering an insurance product, 58 percent (114 systems) were not missing data for any non-Federal general acute care hospitals. Another 32 percent (64 systems) were missing data for at least one hospital but fewer than half of all hospitals in the system. The remaining 10 percent (19 systems) were missing data for at least half of all hospitals in the system. However, since we classified a system as offering an insurance product if at least one hospital in the system reported an insurance product at the hospital or system level or a joint venture with insurers, these missing data do not directly affect the insurance product variable.

Potential Misalignment of Health System Definitions

Some of the questions in the AHA Annual Survey asked whether the hospital or system offered an insurance product. In cases in which the respondent reported affirmatively based on the system offering an insurance product (rather than the respondent's hospital), we cannot confirm whether the entity that the respondent was thinking of is the system we identified in the Compendium. However, we do not have reason to think this type of misidentification was common.

Among the 197 systems that we classified as having an insurance product, 146 systems had at least half of their non-Federal general acute care hospitals report an insurance product. In other words, for most systems (74 percent) that had an insurance product, at least half of the non-Federal general acute care hospitals within that system reported an insurance product at the hospital level or system level, or as a joint venture with insurers.

Further, 35 percent of the 197 systems that we classified as having an insurance product had at least one hospital that reported that the hospital itself had an insurance product. These data suggest that it is unlikely that we incorrectly identified a system as having any insurance product because of misalignment of health system definitions between the AHA respondent and the Compendium.



Appendix D. Nursing Home Data and Methods

Introduction

This appendix describes the data and methods used to construct a variable that reports the number of nursing homes affiliated with each health system in 2021.

Nursing Home Affiliation with Systems


We used the OneKey data to count the number of system-affiliated nursing homes. This data source is described in more detail in section II.B.

To construct a count variable that indicates the number of nursing homes affiliated with each system, we first identified all nursing homes in the OneKey data (N=15,466) and their corporate parent owners. According to the OneKey data, a nursing home (cot_id = 94) is defined as, "an extended-care facility that provides medical nursing or custodial care to people who cannot care for themselves but who do not require hospitalization." We used the OneKey data's class of trade variables to identify nursing homes in the OneKey data: cot_clas_id = 20 (residential) and cot_fclt_type_id = 48 (nursing home).

Next, we applied the crosswalk developed in Step 2 of section III.B to aggregate nursing homes linked to subsystems (smaller systems that are nested within larger systems) to their parent systems. We then aggregated all affiliated nursing homes for each system to determine a system-level count of nursing homes. Finally, we linked the system-level count of nursing homes to the Compendium for each system included in the 2021 list of systems. In the final list of systems, 1,100 nursing homes (7 percent) were affiliated with 261 Compendium health systems.

Caveats and Limitations

Two health systems in the Compendium are not found in the OneKey data and therefore have missing data for nursing homes. In addition, we rely on the relationships identified by the OneKey data, which may not capture all relationships between nursing homes and health systems.



Appendix E. Data Dictionary

Variable name	Variable Type	Description
health_sys_id	Character	Unique system ID (assigned by Mathematica; links to other years of the Compendium of U.S. Health Systems ^a)
health_sys_name	Character	Health system name
health_sys_city	Character	Health system city
health_sys_state	Character	Health system State
in_onekey	Numeric	Flag for whether the system appears in the OneKey data
in_aha	Numeric	Flag for whether the system appears in the AHA data
onekey_id	Character	OneKey system ID
aha_sysid	Character	AHA system ID
total_mds	Numeric	Total number of physicians
prim_care_mds	Numeric	Total number of primary care physicians
grp_cnt	Numeric	Total number of outpatient centers (including medical group practice sites, clinics, and other outpatient facility types)
hosp_cnt	Numeric	Total number of hospitals
acutehosp_cnt	Numeric	Total number of non-Federal general acute care hospitals
nh_cnt	Numeric	Total number of system-affiliated nursing homes
sys_multistate	Numeric	Multistate system flag: 1=system hospitals located in one state, 2=system hospitals located in two states, 3=system hospitals located in 3 or more states
sys_beds	Numeric	Number of beds per system
sys_dsch	Numeric	Number of discharges per system
sys_res	Numeric	Number of interns and residents per system in non-Federal general acute care hospitals
maj_inv_owned	Numeric	Predominantly investor-owned hospitals flag: 1=yes, 0=no
deg_children	Numeric	Degree to which health systems serves children: 0=no children's hospitals, 1=at least one children's hospital but not predominantly delivering care at children's hospitals, 2=predominantly delivering care at children's hospitals
sys_incl_majteachhosp	Numeric	System includes at least one major teaching hospital: 1=yes, 0=no
sys_incl_vmajteachhosp	Numeric	System includes at least one very major teaching hospital: 1=yes, 0=no
sys_teachint	Numeric	Systemwide teaching intensity: 0=nonteaching, 1=minor teaching, 2=major teaching
sys_incl_highdpphosp	Numeric	System includes at least one high DSH patient percentage hospital: 1=yes, 0=no
sys_highucburden	Numeric	Systemwide uncompensated care burden flag: 1=yes, 0=no
sys_incl_highuchosp	Numeric	System includes at least one high uncompensated care burden hospital: 1=yes, 0=no

Variable name	Variable Type	Description
sys_anyins_product	Numeric	System includes at least one non-Federal general acute care hospital that reported in the AHA data that the hospital or its system owns or jointly owns a health plan, or that the hospital or its system has a joint venture or significant partnership with an insurer: 1=yes, 0=no.
sys_mcare_adv	Numeric	System includes at least one non-Federal general acute care hospital that reported in the AHA data that the hospital or its system offers an MA plan via ownership or joint venture: 1=yes, 0=no.
sys_mcaid_mngcare	Numeric	System includes at least one non-Federal general acute care hospital that reported in the AHA data that the hospital or its system offers a Medicaid managed care plan via ownership or joint venture: 1=yes, 0=no.
sys_healthins_mktplc	Numeric	System includes at least one non-Federal general acute care hospital that reported in the AHA data that the hospital or its system offers an Health Insurance Marketplace plan via ownership or joint venture: 1=yes, 0=no.

^a If a 2021 system had the same HCOS and/or AHA identification number as a 2020 system, then we assigned the 2021 system the same unique system identification number as 2020.

Appendix F. Data Sources Not Used

Multiple data sources are needed to identify health systems, characterize providers and affiliated organizations, and describe organizational and professional relationships. Several additional organizational-level data sources were considered but not used in the final methodology. We provide a brief overview of those sources.

PECOS and IRS 990 data are timely and publicly available, and they contain information reported directly to the Federal Government. These data sources represent promising options for constructing a detailed list of health systems and the providers that make up those systems from information submitted by individual providers and provider organizations themselves. However, work by the CHSP team highlights challenges yet to be fully resolved when using these data sources to identify health systems that meet the definition of a system. For example, IRS 990 data are only applicable to provider organizations owned by not-for-profit organizations.

PECOS data submission requirements apply primarily to Medicare providers; furthermore, the submission requirements do not ensure that ownership linkages between individual clinicians and hospitals are reported in a complete and consistent manner. In addition, medical groups may be represented using a variety of approaches in PECOS, with some medical groups represented by a single tax identification number (TIN) but other groups clustering their physicians across multiple different TINs.

Because of the limitations in these data sources, we opted to use the OneKey and AHA data for developing the systems list rather than the IRS 990 or PECOS data. However, AHRQ continues to explore these and other approaches to enumerating health systems and the providers that are part of these systems.

Table F.1 provides a brief description of each data source, including the name of the data holder, the intended use of the data, the types of health system identified, the health system components included, and data availability.

Table F.1. Potential data sources for health system identification

Source	Data Holder	Intended Purpose	Types of Systems Identified	System Components	Availability
OneKey	IQVIA	Reference database for sales and marketing purposes	Integrated healthcare delivery networks (IDNs)	Physicians, advanced practice clinicians, outpatient centers (medical group practice sites and other outpatient facility types), hospitals, and nursing homes	Available for purchase
AHA Annual Survey Database	АНА	Hospital database for health services research and trend analyses	Common ownership among providers and organizations	Hospitals	Available for purchase
Medicare Provider Enrollment and Chain Ownership System (PECOS)	Centers for Medicare & Medicaid Services (CMS)	Enrollment database enumerating Medicare program participation	Vertical integration among associated organizations	Chain home office and owner/ manager reported for providers/ hospitals	Public for a limited version; through data use agreement for the full version
IRS 990 and Schedule R	IRS	Financial database for the purpose of tax reporting	Vertical integration among associated organizations	Related organizations under not-for-profit systems	Publicly available

Source: Cohen GR, Jones DJ, Heeringa J, et al. Leveraging diverse data sources to identify and describe U.S. healthcare delivery systems. eGEMs 2017 Dec;5(3). Revised to reflect changes in potential data sources since publication of Cohen, et al. (2017).